

विकास प्रबंधन संस्थान Development Management Institute





About the Logo

The geometric approach signifies the rigour and dicipline essential for any kind of development and growth.

At the centre is a solid square which portrays the institute and its strong inter-linkages with the external world, as seen by the four connecting routs to the outer octagonal shape. Four honey-combed shapes surrounding the solid square represent the key stakeholders- State, Civil Society, Markets, and the Community.

The leaf-like structures on all four corners signify an open book, strengthening the perception of an academic institution. The circles along with the leaves represent the blossoming of empowered graduates with an integrated learning of perspectives, operational competencies, and contextual understanding. The sharp yet dynamic form represents discipline, excellence, and mindful alertness.

Set in an earthly terracotta color, the symbol portrays rootedness and humility with commitment to impart good education, that applied right, ushers in progressive well-being.



Contents

Members of DMI Society	02
Board of Governors, DMI Society	03
Origin and Mission	04
Post-Graduate Programme in Development Management	05
Competency Enhancement Programmes (CEPs)	12
Collaborative Action Research and Education (CARE) Centres	14
DMI Society Meeting	20
Sixth DMI Foundation Day Symposium	21
Second Development Practitioners' Perspective	22
Participation in Academic Workshops, Guest Lectures, Seminars	
and Faculty Publications	23
Funding Support from Government of Bihar	29
nfrastructure	30
Governance	32
Human Resources	33
Road Ahead	36
Random Glimpses of DMI	37
Statutory Audit Report 2019-20	39



Members of DMI Society*

President

Shri Nitish Kumar Hon'ble Chief Minister, Bihar

Chairman

Shri Anup Mukerji Chairman, Board of Governors

Institutional Members

Shri Balamurugan D, IAS CEO, BRLPS, Bihar Smt. Shikha Srivastava, IRTS MD, COMFED, Bihar

Dr. K P Ranjan Director, DNS-RICM, Patna

Ex-Officio Members

The Secretary Department of Higher Education, MHRD, GoI

Smt. Renana Jhabvala Chairperson & National Co-ordinator, SEWA

Prof. Shekhar Chaudhuri Director, Calcutta Business School

Shri Atul Prasad, IAS Additional Chief Secretary, Cooperative Dept., GoB

Shri R. K. Mahajan, IAS Additional Chief Secretary, Education Dept., GoB

Shri Amrit Lal Meena, IAS Principal Secretary, Panchayti Raj Dept., GoB

Shri Chaitanya Prasad, IAS Principal Secretary, Urban Development Dept., GoB

Dr. S Siddharth, IAS Principal Secretary, Finance Department, GoB

Shri Arvind Kumar Chaudhary, IAS Secretary, Rural Development Department, GoB

Dr. N Vijayalakshmi, IAS Secretary, Animal & Fisheries Resources Dept., GoB

Shri Manish Kumar Verma, IAS Secretary, Planning and Development Dept., GoB

Dr. M K Tiwari Regional Officer, AICTE, Northern Region, Kanpur

Dr. (Prof.) Rekha Kumari Director, Higher Education, Education Dept., GoB

DMI Faculty Members

Prof. Niraj Kumar Senior Professor and Dean, DMI, Patna

Prof. Surya Bhushan Associate Professor, DMI, Patna

Prof. Amrita Dhiman Assistant Professor, DMI, Patna

Dr. Hemnath Rao Hanumankar Director and Member Secretary, DMI, Patna

* As of September 2019



Board of Governors, DMI Society*

Chairman

Shri R J M Pillai

Members

Department of Higher Education, MHRD, GoI The Secretary

Smt. Renana Jhabvala Chairperson and National Coordinator, SEWA

Prof. Shekhar Chaudhuri Former Director, IIM Calcutta

Dr. S. Siddharth, IAS Principal Secretary, Finance Department, GoB

Shri Arvind Kumar Chaudhary, IAS Principal Secretary, Rural Development Dept., GoB

CEO, BRLPS, Patna, Bihar Shri Balamurugan D, IAS

Smt. Shikha Srivastava, IRTS MD, COMFED, Patna, Bihar

Dr. (Prof.) Rekha Kumari Director, Higher Education, GoB

Dr. M K Tiwari Regional Officer, AICTE, Northern Region, Kanpur

Prof. Niraj Kumar Senior Professor and Dean, DMI, Patna

Prof. Aditi Thakur Assistant Professor, DMI, Patna

Member Secretary

Dr. Hemnath Rao Hanumankar Senior Professor and Director, DMI, Patna

Non-member Secretary

Shri Suman Kumar Manager- Administration, DMI, Patna

* As of March 2020



Origin and Mission

Development Management Institute (DMI) was set up on February 13, 2014 pursuant to a desire of the Government of Bihar to establish a High Performing Knowledge Institution (HPKI). DMI believes that the livelihoods of small producers and marginalised people can be enhanced by organising them to form member participation based, democratically governed institutions that leverage the strengths of collectives and build enduring partnerships with professionals for reaping the benefits of technology and market integration. Inspired by and recognising the growing need for Development Management Professionals, the Government of Bihar took the initiative to establish DMI as an autonomous institution. The rationale of DMI is best captured in its mission:

"To empower and usher in participatory governance and management of institutions, enterprises and resources for enhancing livelihoods and generating sustainable development".

DMI endeavours to empower grassroots through:

- Creation of a cadre of Development Management professionals through its Post-graduate Programmes. Certificate Programmes and Courses, and the Fellow
- Enhancement of professional competencies of Development Management Professionals through short-duration Competency Enhancement Programmes (CEPs);

Programme;

- networked Engagement transin Action disciplinary Research. **Policy** Advocacy and Advisory Services through the following Collaborative Action Research and Education (CARE) centres:
 - Livelihoods and Well-being
 - **Collectives and Commons**
 - Leadership and Governance
- Orientation of Vision, Values and Leadership Practices towards Good Governance, by working with organisations, institutions and groups at different levels.

This report presents the efforts and achievements of DMI during the year 2019-20 towards the realisation of its mission.



2. Post-Graduate Programme in Development Management

The flagship programme of DMI is its two-year, full time, Post-Graduate Programme in Development Management (PDM) which aims at preparing its graduates to achieve:

- Personal growth through perspective building and interactive learning from foundational, functional and integrative courses, enriched by experiential learning and reflective dialoguing processes; and
- Transformation into Development Management Professionals through exposure to contextual realities during experiential learning spread over three phases - Development Immersion (DI), Enterprise Learning (EL) and Management Internship (MI), requiring course participants to stay and work at development sites on live projects.

The PDM curriculum is focused on imparting competencies necessary for management of resources, enterprises, institutions and interventions, in an environment of participatory governance and stakeholder accountability, as shown in Figure 2.1. The praxis-oriented interactive learning is facilitated by a faculty team of career academics, practising professionals and practitioner-turned academics endowed with domain expertise and experience.

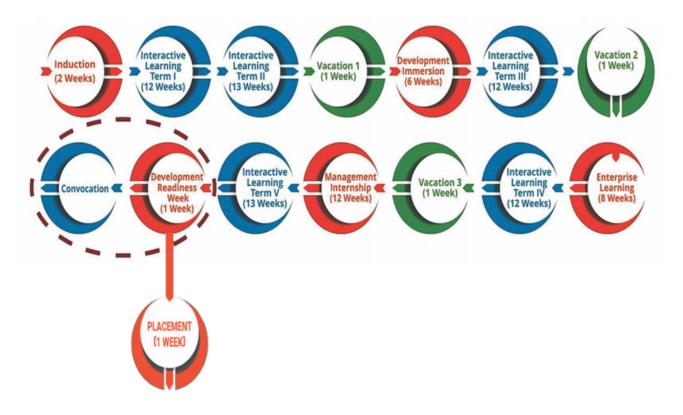


Figure 2.1: PDM Programme Design





2.1 Progress of PDM (2019-20)

2.1.1 PDM 2017-19 Batch

All 22 PDM participants of the fourth batch were placed during the placements week (January 14 – 22, 2019). The placements week witnessed 14 development organisations participating in the recruitment process during which 26 job offers were made to 22 participants of the batch. Two participants had received preplacement offer from the organisation where they had interned. Regular recruiters like TechnoServe India, BRLPS (JEEViKA), Aga Khan Rural Support Programme (India), Satin Creditcare Network Limited and Samasta Microfinance Limited visited DMI. The new recruiters included CARE India, BAIF, Bihar Gram Swaraj Yojana Society (BGSYS), Ujjivan Small Finance Bank, Rangsutra, Utkarsh Small Finance Bank and Kshamata Foundation. The average compensation offered was Rs. 4.80 lakhs per annum on a cost to the employer basis, the highest being Rs. 6 lakh per annum.

2.1.2 Third Convocation Ceremony

The Third Convocation Ceremony of DMI was held on the 18 April, 2019 at Adiveshan Bhawan, Patna award Diplomas to 22 participants of the PDM course who graduated in 2019. Founder The Chairman of Society



for Education, Action and Research in Community Health (SEARCH), Padma Shri Dr. Abhay Bang graced the occasion as the Chief Guest. Shri Anup Mukerji, Chairman, Board of Governors presided over the ceremony and Shri Arvind Kumar Chaudhary, Secretary (RDD), GoB reflected on the genesis and growth of DMI. The Director presented the progress report of DMI while the Dean presented the graduands for award of Diplomas.

The Convocation Ceremony was also attended by members of DMI's Board of Governors, academics, development professionals, media representatives, participants' parents, DMI alumni and invited guests from different areas of the development sector. The graduating participants were presented 'angavastram' by the Chairman, BoG, DMI; Diplomas by the Chief Guest and Mementos by the Secretary (RDD), GoB. Both regional and national media covered the Convocation Ceremony, extensively.



2.1.3 PDM 2018-20 Batch

During the year under review, 46 PDM participants of fifth batch completed their fourth and fifth Interactive Learning Terms and their Enterprise Learning and Management Internship modules with different organisations.



Enterprise Learning (EL): As a part of their eight-week long EL module, they were attached to reputed development organisations during the period May 13, 2019 -July 06, 2019. The eight week EL helps participants to take forward their class room learning from the three terms of their first year courses and deepen their understanding of the functional aspects of participatory governance and management of collective/ community/ social enterprises, resources and institutions. The participants were exposed to new areas like Sericulture and Horticulture besides getting an opportunity to study the new initiatives of Jeevika like Didi Ki Rasoi (Catering), SVEP Entrepreneurs, Handicrafts, Beekeeping and Rural Retail Shops (RRS). **Table 2.1** lists the organisations that hosted the EL module:

Table 2.1

#	Organisation	Sector	Location
1	Tasar Development Foundation	Sericulture	Bihar/Jharkhand
2	National Small Holder Poultry Development Trust (NSPDT)	Poultry	MP
3	JSLPS	Goat rearing	Jharkhand
4	Go4fresh	Horticulture	Maharashtra



#	Organisation	Sector	Location
5	Bapudham MPC (NDDB)	Dairy	Bihar
6	BANAS Dairy	Dairy	Gujarat
7	SRIJAN	Goat Rearing	Rajasthan
8	GRAMSHREE	NTFP	MP/Rajasthan
9	Reliance Foundation	Agri-enterprises	Rajasthan
10	Madhya Bharat Consortium of Farmers Producer Companies Limited (MBCFPCL)	Farmers Producer Companies (Seed/ Wheat)	MP
11	Jeevika	Catering Services	Bihar
12	Jeevika	Beekeeping	Bihar
13	Jeevika	Retail Mart	Bihar
14	Jeevika	Handicrafts	Bihar
15	Jeevika	SVEP Entrepreneurs	Bihar
16	Jeevika	Goat Rearing	Bihar

Management Internship (MI): The participants pursued their twelve-week long MI module with a different mix of organisations during the period 07th October, 2019 to the 28th December, 2019. The MI has, at its core, project-based learning where the participants develop a realistic understanding of the managerial roles and responsibilities in sustainable development and management. The participants of PDM (2018-20) were attached mostly to the government parastatals and various Departments of the Government of Bihar implementing large development schemes and projects. Also, for the first time, the participants have undertaken a project in the area of Disaster Management with the Asian Disaster Preparedness Centre (ADPC) an inter-governmental organisation. Notably, three participants got pre-placement offer from TechnoServe. The list of organisations and topics on which the participant teams have worked for their MI, is given below in **Table 2.2**:





<u>Table 2.2</u>

#	Organisation	Project Title	Location
1	PCI GLOBAL	Social mobilization for elimination of lymphatic filariasis	Bihar
2	TechnoServe	Scoping Study and Value Chain Analysis of Agri- Commodities in Uttar Pradesh	Uttar Pradesh
3	Quest Alliance	Qualitative impact analysis of 'Anandshala'	Bihar
4	ADPC	Disaster preparedness in MSME and Agriculture sectors	Bihar
5	SEWA	Assessing risks faced by vulnerable communities in rural areas due to climate change and proposing pro-poor micro insurance solutions	Bihar/ Gujarat
6	Sewa Mandir	Assessing the beliefs and attitudes of young men and women on domestic violence	Rajasthan
7	TERI	Impact analysis of the solar electrification	UP and Jharkhand
8	Dept. of Horticulture	Organising farmers for on farm post-harvest management and market linkages	Bihar
9	COMFED	Study the competitive environment for SUDHA milk and milk products in Patna and surrounding markets.	Bihar and Jharkhand
10	SRIJAN	To support tribal women's FPO/SHG Federation in developing value chain for custard apple in Vidarbha region.	Maharashtra
11	JEEVIKA	Impact evaluation of CSP(Bank Sakhi Project) on financial awareness of SHG members and CBOs	Bihar
12	ShivShakti Agro	Current practices and future trends in poultry feed marketing.	Bihar and Jharkhand
13	JEEVIKA	To understand the implementation process of Satat Jeevikoparjan Yojana (SJY)	Bihar
14	AKRSP	Study of SJY in 5 blocks of Muzaffarpur district	Bihar
15	AKRSP	Impact assessment of community interventions in Livelihood, Health and Education	Bihar
16	Selco Foundation	Evaluation of projects implemented by social enterprise Incubates and their Assessment.	Assam



#	Organisation	Project Title	Location
17	BAIF	Feasibility study of BAIF produced mineral mixture in western & coastal Odisha	Odisha
18	Aditya Birla Foundation	Assessment and evaluation of sustainable agriculture project	West Bengal

2.1.4 PDM 2019-21 Batch

The PDM 2019-21 batch commenced the academic session with a batch size of 59 against the AICTE approved strength of 60. Following some dropouts for various reasons, the current batch size stands at 51. The batch was enrolled through a three-stage selection process comprising AICTE approved Management Admission Tests, viz. CAT, XAT, GMAT, MAT and CMAT, Group Exercise and Personal Interview.



A summary of the educational background and gender ratio of the participants is given below:

Educational Background	B. Tech.	B.Com.	BBM	ВСА	B.Sc.	B.A.	Mass. Com.	Agri.
Total No. of Participants	08	09	13	4	12	3	1	1



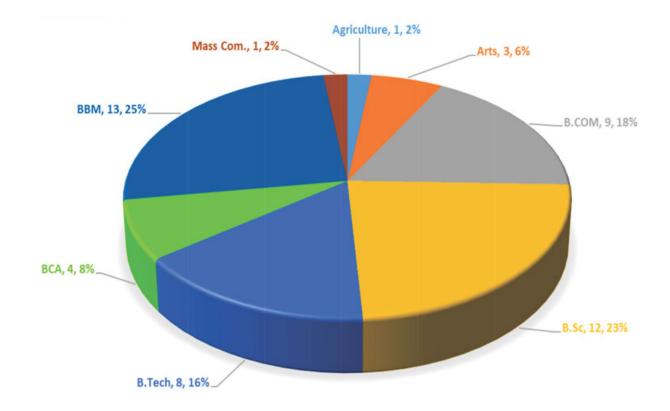


Figure 2.2: Undergraduate Profile of PDM 2019-21 Batch

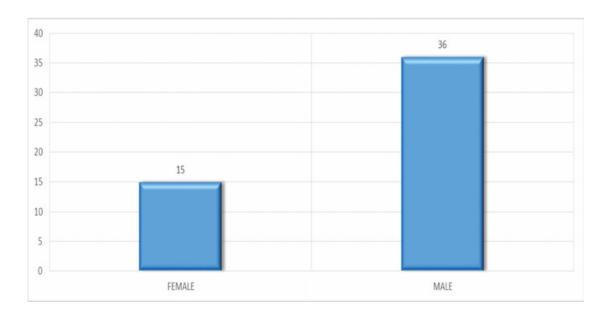


Figure 2.3: Gender Ratio of PDM 2019-21 Batch





During the year under review, the participants completed their preparatory remedials, induction programme, three Interactive Learning terms and Development Immersion.

Development Immersion (DI): The participants of the PDM06 (2019-21) were attached to different development organisations for their six-week long DI during the period 30th December, 2019 to 08th February, 2020, as listed below (Table 2.3). The participants were exposed to the livelihood challenges and contextual realities of the marginalized sections of rural communities. This helped the participants to develop an understanding of the complexities and nuances of development at the grassroots level. Exposure to CSR divisions of organisations like Vedanta and Pidilite was a highlight of DI for PDM06.

Table 2.3

Host Organisations for DI					
AKRSP(I), Bihar	Sewa Mandir, Rajasthan				
JSLPS, Jharkhand	• JEEVIKA, Bihar				
Gram Vikas, Odisha	JMF, Jharkhand				
COMFED, Bihar	VEDANTA Foundation, Rajasthan				
PIDILITE Foundation, Gujarat	Gramshree, Rajasthan				
Action Aid, West Bengal	DMI Action Research, Bihar				
Mulkanoor Co-op Rural Bank And Marketing Society Ltd, Telangana					

3. Competency Enhancement Programmes (CEPs)

Building up on the momentum of last year, the year 2019-20 has been productive for the CEP activities of the Institute as many new programmes were offered including a three day CEP on 'Development Leadership' planned for Block Development Officers (BDOs) of Govt. of Bihar (GoB), designed in consultation with the Rural Development Department (RDD), GoB and a series of 5 day CEPs on Induction and Management Orientation for BRDS Officers. Similarly, a five day CEP on the 'Art of Interacting with Print and Electronic Media' for the officers of the Indian Forest Service (IFS) was organised. The CEP, sponsored by the Ministry of Environment Forests and Climate Change in the Govt. of India, was attended by 15 officers of IFS from across the country.





The list of CEP's delivered by DMI during the year is given below:

Table 3.1

#	Date	Title of the CEP	Number of Participants
1	18 – 22 November 2019	CEP on Data Analytics for the Officials of BRLPS	33
2	26 – 28 November 2019	Development Leadership Programme for Block Development Officers (BDOs)	22
3	04 - 09 November 2019	Induction and Management Orientation Programme for Newly Joined Officers of Bihar Rural Development Society (BRDS)	28
4	11 - 16 November 2019	Induction and Management Orientation Programme for Newly Joined Officers of Bihar Rural Development Society (BRDS)	28
5	18 - 23 November 2019	Induction and Management Orientation Programme for Newly Joined Officers of Bihar Rural Development Society (BRDS)	24
6	09 – 14 December 2019	Induction and Management Orientation Programme for Newly Joined Officers of Bihar Rural Development Society (BRDS)	32
7	16 - 21 December 2019	Induction and Management Orientation Programme for Newly Joined Officers of Bihar Rural Development Society (BRDS)	10
8	26 - 28 December 2019	Project Life Cycle Management, Motivation and Leadership for the Functionaries of Aga Khan Rural Support Programme [AKRSP (I)]	34
9	16-20 September 2019	"Art of Interacting with Print and Electronic Media" for the senior officers of Indian Forest Service (IFS)	15
10	January 17, 2020	Training Need Assessment for State and District Functionaries of Lohia Swaksh Bihar Abhiyan (LSBA)	22
11	19-21 February 2020	Development Leadership Programme for Block Development Officers (BDOs)	18



Collaborative Action Research and Education (CARE) Centres

4.1 Knowledge Sharing Workshop

On June 03, 2019 Development Management Institute (DMI) and India Development Foundation, Gurgaon conducted a one-day knowledge sharing seminar on **Evaluation** Communication and Use at DMI Patna as part of **gLOCAL** Evaluation Week. This event was organised as part of the Center for Learning



Evaluation and Results (CLEAR) Global Initiative. The day long workshop with 'Communication of Evaluation Results' as the theme drew animated participation from the frontline and mid-level practitioners of Monitoring and Evaluation Practice from diverse development organisations who constituted the core audience. The focus of the workshop was on the need for dissemination of evaluation findings in a manner that would help the development project managers utilize the feedback to improve project implementation processes. It was a coincidence that on the same day, DMI was also part of a workshop organized by the RDD for dissemination of the Evaluation results from a study carried out by DMI to investigate the 'Causes for Low Uptake of MGNREGA in Bihar'.

4.2 TNA Workshop for BRLPS – JEEViKA

DMI has completed a study for Training Needs Analysis of Area Coordinators and Thematic Managers of the Bihar Rural Livelihoods Promotion Society (BRLPS - JEEViKA) and the report has been submitted with detailed proposal and design programme for scheduling and training of 629



Area Coordinators and 320 Thematic Managers. Further, a Training of Trainers (ToT) model has been proposed for training the Community Coordinators. The approval of BRLPS is awaited.



4.3 Evaluation of Centralized Kitchen and Mid-Day Meal Scheme

Madhyan Bhojan Yojana Rajya Samiti (BRMBYS) awarded the evaluation study "Third Party Evaluation of Centralized Kitchen and 15 % Related Schools for Mid-Day Meal (MDM) Schemes in Bihar" in the month of December 2019.

The objectives of the study were:

- To evaluate the work performance of 29 centralized kitchens providing mid-day meals.
- To conduct study in 15% of the total schools where mid-day meal is served through 29 centralized kitchens for evaluation of the same.



The DMI team has completed the study and the detailed report was submitted to the BRMBYS for comments which are awaited.

4.4 Water Sanitation, and Hygiene (WASH) Observatory

The Development Management Institute (DMI) established the Water, Sanitation and Hygiene (WASH) Observatory with funding support from UNICEF, to serve as a comprehensive resource centre and Knowledge support system for evidence based policy making, programme and project formulation and effective implementation of WASH services. The WASH Observatory is envisioned to support the WASH programme implemented in Bihar by providing researched insights, organising dissemination seminars, workshops and other such capacity building initiatives. The overarching aim of the WASH Observatory is to contribute to the dignity, health and well-being of women and children in Bihar, who currently suffer the consequences of poor WASH services.

Since its inception in September 2019, the following interventions were implemented by the **WASH Observatory:**

- 1. Study on "Tracking of IEC expenditure and process for LSBA in Bihar" with the objective to understand IEC fund utilization and its impact on behaviour change in rural communities.
- 2. Training Needs Assessment (TNA) of District Consultants/ District Coordinators/ Block Coordinators of Lohiya Swacch Bihar Abhiyan (LSBA) on issues related to ODF Sustainability.
- 3. Actively engaged and coordinated the session "Water Governance: Issue s and Challenges" in the DMI Foundation Day Symposium on 14th Feb 2020.
- 4. Design and development of WASH elective at DMI for PDM students.
- 5. Scoping study of Khaira multi village surface piped water schemes in reference to Social Certification Process.



Creation of the WASH Observatory portal on google site for web presence and knowledge sharing, cross learnings and replications. Currently featuring WASH related news/ articles, National and state Events/ Days, IEC Resources, Information on WASH alliance partners" programs and Projects/ Research studies.



- 7. Collaboration with the Bihar WASH Alliance partners for understanding, promoting and sharing good practices, ideas and innovations in sanitation and hygiene practices.
- 8. Development of thematic paper on Sanitation as discussed in the UNICEF led Bihar WASH alliance meeting.

4.5 Urban Development and Housing Department, GoB Studies

The first phase of the study sponsored by the Urban Development and Housing Department in the GoB for 'Classification of Urban Local Bodies in Transitional Areas' has been completed and the client has communicated acceptance of the report. The second phase of the study will focus on generating GIS maps to identify potential for urbanisation, deploying various criteria discussed in the first phase of the study.

4.6 Minority Welfare Department, GoB

In December 2019, the Minority Welfare Department, GoB has requested CIMP and DMI to jointly conduct a study on 'Understanding the effectiveness of loan scheme available for minorities in the state'.

4.7 Collaboration with DoE, GoB for Action Research on Re-imagining Basic **Education**

DMI has been making good progress in promoting the principles of Nai Talim under the project for 'Reimagining Basic Education' in the cluster of 13 schools in and around Bhitiharwa and one KGBV in Gaunaha Block of West Champaran District, in partnership with the Pratham Education Foundation, As part of the project, the 150th birth anniversary of Smt. Kasturba Gandhi was



celebrated on April 11, 2019, in the campus premises of Buniyadi Vidyalaya, Bhitiharwa. Smt. Sushma Iyengar, a noted Gandhian and founder of Kutch Mahila Vikas Sangathan (KMVS)



graced the occasion as the Chief Guest and Shri Anup Mukerji, Chairman, BoG, DMI presided over the function. The key objective of the project is to dovetail the principles of Nai Talim advocated by Mahatma Gandhi with contemporary needs, aspirations and ideals of students and parents. As part of the ongoing project, the following activities were organised in recent months:

- DMI sponsored a training programme in Nai Talim for 17 teachers and project team of DMI and Pratham at Anand Niketan, Sewagram, Wardha, Maharashtra, during June 03 -14, 2019. Through participatory exercises and interactive classroom sessions, the teachers were trained on the use Nai Talim as a pedagogy to improve their teaching effectiveness.
- DMI facilitated a 'Learning Transfer Workshop' for all the teachers of Bhitiharwa cluster during August 29 – 30, 2019. Seventeen teachers who attended the training programme at Anand Niketan-Sewagram, Wardha, Maharashtra during June 03 – 14, 2019, shared their learnings from the 15 day programme with fellow teachers. Through participatory exercises, the teachers shared their learnings on how to use Nai Talim to improve their teaching effectiveness. The programme was received well by the participants and helped the project team generate goodwill among the teachers.
- DMI organised a workshop on assembling 'Solar Urja Lamps' (SoULs), for students of Buniyadi Vidyalaya, Bhitiharwa, with support of IIT, Bombay during August 08 – 09, 2019. Subsequently, a laboratory has been set up in the Buniyadi Vidyalaya, Bhitiharwa on the September 25, 2019.
- DMI also organised a workshop on 'Menstrual Hygiene Management' for all the lady students of four middle schools in the cluster during August 27 - 28, 2019, with support of Nav Astitva Foundation. The programme was well received by the participants.
- Drawing from Mahatma Gandhi's principle of alignment of head-hand-heart through education, the project team has been able to institutionalise certain activities with the support of students and teachers (as mentors) viz. agriculture, cleanliness, sports, arts and crafts and computer education, especially in Buniyadi Vidyalaya, Bhitiharwa, alongside the prescribed curriculum. These activities are being extended to other schools in the cluster and KGBV as well.
- As a part of its ongoing partnership with Pratham Education Foundation, DMI has been able to draw from Pratham's experience of improving learning levels of children enrolled in schools and also engage them meaningfully, within and outside schools. Activities such as digital learning, sports, life skills training, reading sessions, library sessions, remedial classes etc. are continuing in the cluster schools and KGBV.



- The Project team, in partnership with the Department of Education, GoB organised various activities to mark the 150th Birth Anniversary of Mahatma Gandhi on the 2nd October, 2019. Students of all the 13 schools including the Buniyadi Vidyalaya, Bhitiharwa participated actively in performing Prabhat Pheri, recital of 'Bapu Ki Pati', sporting events and exhibition of art and crafts.
- An all-boys kabaddi team from Buniyadi Vidyalaya, Bhitiharwa won the district level kabbadi competition organised in Bettiah. This is the first time that the school could register success in a district level sports tournament.
- A teachers' training programme was organized between 19th and 22nd November, 2019 to provide pedagogical inputs in CaMaL (Combined Activities for Maximized Learning), through Pratham Education Foundation to teachers of Class 1 to 5.
- A student of Master's programme in Education from Azim Premji University joined the project for an internship of six weeks, beginning the 7th November, 2019. She profiled all the 13 schools of the project cluster besides developing the math curriculum for class 7 with learnings from kitchen garden, as part of her internship project.
- The Pratham team organised Children's Day celebration in all 13 schools of the cluster on the 14th November, 2019. The CEO, Pratham, Chairman, BoG, DMI and Director DMI visited a few schools in the cluster on the occasion and interacted with students, teachers and members of the community.
- A three-member team (Mr. Prabhakar Pusadkar, Mr. Pradeep Dasgupta & Mr. Krunal Desai) from Akhil Bhartiya Nai Talim Samiti visited the project site during November 29 – December 01, 2019. They interacted with the Head Masters of all schools and shared the ideas of Nai Talim based on their experiments and work in different primary and middle schools across different states.
- Shri Anup Mukerji, Chairman, BoG, DMI accompanied by the Manager (Administration), DMI, visited Anand Niketan. а school (established by Mahatma Gandhi himself in 1937 to impart Nai Talim education) at Wardha. The team also visited SEARCH, an established Organisation by



eminent Gandhians, Dr. Abhay Bang and Dr. Rani Bang at Gadchiroli in Maharashtra. The visits were scheduled from 01st to 05th January, 2020 with a view to understand the intricacies of Nai Talim method of education, observe the robust practices followed in



these two organisations with Gandhian tenets and to augment support for the Project at Bhitiharwa and DMI.

- An MoU was signed between DMI and Lend-A-Hand India (LAHI) to support the skill development component of the project 'Swadheen Bihar' on March 04, 2020. Through the intervention, LAHI will introduce Pre-vocational Education program for students from Grade 7-8th and National Skill Qualification Framework compliant Multi Skill Foundation Course for students from Grade 9th and 10th.
- As part of family bonding and community engagement processes, the children were involved in breed improvement of the Black Bengal goats reared in their homes. This was done by involving them first in weighment of bucklings (n=118) and doelings (117) of age one to twelve months. This exercise created a lot of enthusiasm among children and also complemented their learning not only in school but it went beyond school. This platform served as a medium to sensitize the children to observe the difference in growth rate of their animals individually over their first twelve months of growth and compare it with the standards to improve the breed stock.

4.8 Action Research for Empowering Gram Panchayat

To better understand the imperatives of empowering grassroots which is at the heart of DMI's mission, the Amrakh Gram Panchayat (GP) in Kurhani block of Muzaffarpur district and Rukhae GP in Nalanda District of Bihar have been adopted. The objective is to handhold the GPs and strengthen the ward sabhas and gram sabha through participatory processes to make way for an effective system of local self-governance.

Newer initiatives in livestock development have been launched while working to strengthen the Ward Sabhas / Gram Sabha in the ongoing project in Amrakh GP of Muzaffarpur district. The following activities were implemented under the project during 2019-20:

- A skill development programme in tailoring and sewing for SHG women members in collaboration with BRLPS, Muzaffarpur.
- Mapping of farm and non-farm livelihoods like beekeeping and strengthening of village institutions such as Anganwadis and SHG's with active involvement of the elected representatives of the GP and the community.
- Engaging closely with individual members of the standing committees to inform and educate them about the role they are expected to play in governance of the GP. Considerable progress has been achieved in strengthening the ward committees and the standing committees.



A participatory action-research project is under implementation to map the impact of improved nutritional practices for milch animals on resource poor farmers in the short and long-term and to establish relationship between information dissemination and economic growth.



- DMI is making efforts to activate various standing committees in both the Amrakh and Rukhae GPs, covered under the action research project. Members of the standing committees are being trained to conduct regular meetings with actionable agenda and to document the minutes of the meetings.
- On the 26th of December 2019, a meeting was held in Rukhae GP to form a seven member Biodiversity Management Committee (BMC) under Section 41 of the Biological Diversity Act 2002. This committee would conduct a survey of the gram panchayat to identify and develop a repository of natural resources with plans for their conservation and sustainable use.

4.9 Centre of Excellence- Disaster Management (CoE-DM)

The Development Management Institute (DMI) has been invited by the Disaster Management Department (DMD), Government of Bihar to submit a proposal for establishing a state level 'Centre of Excellence in Disaster Management' (CoE-DM). A draft of the proposal was shared with DMD in the month of October 2019 which has subsequently been modified and resubmitted to the DMD. DMI is positively looking forward to the signing of MoU with Disaster Management Department and release of first instalment of financial assistance to operationalise the CoE-DM. The Asian Disaster Preparedness Center (ADPC) is also coordinating with DMI to get the CoE-DM off the ground.

DMI Society Meeting

The Sixth Meeting of the Development Management Institute Society (DMIS) presided over by Shri Nitish Kumar, Hon'ble Chief Minister of Bihar and President, DMI Society, was held at Sankalp Meeting Hall, 1 Anne Marg, Patna on the 26th September, 2019 at 1100 hrs with the following major items on the agenda;

- Review of Action Taken on Decisions of the Previous Meeting
- 2. Progress Report of DMI (October, 2018 August, 2019)





- Review of Action Research Projects
- Adoption of Annual Report and Audited Accounts for Financial Year 2018-19
- Appointment of Statutory Auditor

The President and Members of the DMI Society noted the progress of DMI on the academic and administrative front and adopted the Annual Report and Audited Accounts for FY 2018-19. The Society also approved the proposal for reappointment of the statutory auditor of DMI, M/S. V. Rohatgi & Co. for another one year, 2019-20.

Sixth DMI Foundation Day Symposium 6.



The Sixth Foundation Day Symposium of the DMI was organized on the February 13-14, 2020 at the Bihar Museum Auditorium, Patna. "Water Governance: Issues & Challenges" was chosen as the theme of the Symposium. Ramon Magsaysay award winner, Dr. Rajendra Singh, Founder, Tarun Bharat Sangh was the Chief Guest at the inaugural session, presided over by Shri Anup Mukerji, Chairman, BoG, DMIS. Around 280 delegates including development academics, development professionals, faculty and PDM participants of DMI attended.

The Symposium centred around the following four sub-themes;

- Fostering Community Participation in Water Governance
- Issues in Ground Water Use and Availability
- Resilience Building in Wetland Conservation and Governance
- Reimagining Drinking Water Governance

Prominent among those who shared the dialogue and deliberations were Arvind Kumar Chaudhary, Principal IAS. Secretary, RDD, GoB; Shri Dipak Kumar Principal Singh, IAS. Secretary, Department of Environment, Forest and Climate Change, GoB; Mr. Nicholas Osbert. Chief.



WASH- UNICEF India; Shri Joe Madiath, Founder, Gram Vikas; Dr. Ashok Ghosh, Chairman,



BSPCB; Dr. Somnath Bandopadhayay, Nalanda University; Dr. Sunil Chaudhary, TMBU, Bhagalpur and Dr. M. Dinesh Kumar, IRAP, Hyderabad. The Valedictory address was delivered by Shri Syed Masood Husain, former Chairman, Central Water Commission. The spirit of the discussion in all the four technical sessions of the symposium revolved around the challenge of water governance.

7. Second Development Practitioners' Perspective (DPP)

The second Development Practitioners' Perspective (DPP) week was planned, conceptualized and organised on the 06-07 September, 2019 before commencement of the On-campus Placements Week for PDM participants of 2018-20 batch. The event was primarily aimed at bringing the graduating participants up to date with current concepts, trends and best practices in the development sector while also preparing them for placement interviews.

Some of India's leading professionals. development practitioners and social who entrepreneurs have spent decades in promoting enterprises for empowering the poor and deprived living and working among communities, were invited to share their experiences and perspectives on development,



and to serve as a source of inspiration for the PDM participants. DPP enabled the participants to interact with leaders in the development sector and social change makers and assess the world of opportunities around them in a spirit of enquiry and introspection. The question and answer sessions during the DPP were very interactive with DMI participants seeking to clarify their many doubts from experienced practitioners.

During the two-day event, 9 CEOs and senior representatives of SRLMs, NGOs / NPOs, CSR Foundations, MFIs and Trusts such as Gram Vikas, BRLPS - JEEVIKA, PCI Global, Aditya Birla Foundation, InApp. Bedrock, Azim Premii University etc. were invited. Mock interviews and group discussions were organised for the participants to support their preparations for campus placement season during September – December, 2019.





8. Participation in Academic Workshops, Guest Lectures, **Seminars**, Faculty Publications and Consultancy

The faculty publications and their participation in academic events, workshops and seminars are presented in the following table:

Table 8.1

FACULTY PUBLICATIONS/ RESEARCH PRESENTATIONS					
Activity	Date	Details	Faculty		
Evaluation of e-NAM Adoption: A Case of Jetalpur Mandi, Gujarat	April, 2019	Published in the Springer as a part of the Lecture Notes in Networks and Systems book series (LNNS, volume 75)	Gaurav Mishra		
Community Building through Social Media in Rural Context June, 2019 International Journal of Advanced Media and Communication to be published by Inderscience		Advanced Media and	Gaurav Mishra		
Does Packaging Influence Purchase Decisions of Food Products? A Study of Young Consumers in India	September, 2019	Published in 'Academy of Marketing Studies Journal', Vol 23, No 3 pp. 1-16	Kapoor, S., and Niraj Kumar		
Biofortification: A Plausible Antidote to Hidden Hunger	November, 2019	Published in 'Economic and Political Weekly', Vol. 54, Issue No. 46, 23 Nov, 2019	Niraj Kumar		
A Step towards Democratic Urban Governance: Directly Elected Mayors	November, 2019	Published in 'Economic and Political Weekly', Vol. 54, Issue No. 46, 23 Nov, 2019	Niraj Kumar		
A plausible antidote to hidden hunger	December, 2019	Financial Express, Page 8	Niraj Kumar and Anjani Kumar		
Perceived Risk and Hazards Associated With Home Health Care Among Home Health Nurses of India	December, 2019	Home Health Care Management & Practice (Sage Journals)	Shankar Purbey, Ankit Singh and Ajeya Jha		
At the Crossroads-A case study of IGFS Model of Microfinance	January, 2020	Bimaquest The Journal of Insurance,Pension and Management Volume 20, Issue 1	Debashish Kundu		



WORKSHOPS/ CONFERENCES/ SEMINARS ATTENDED					
Activity	Date	Details	Participation		
Workshop on Issues and Potential of Bio-fortified Crops in Bihar	April 30, 2019	Organised as a part of the project entitled "Developing policy documents for the promotion of Bio-fortified cereals in Bihar and Odisha"	Prof. Niraj Kumar, Prof. Amrita Dhiman		
Workshop with Executive Officers of ULBs	May 08, 2019	For Mayor Election study by UDHD	Prof. Niraj Kumar, Prof. Amrita Dhiman, Prof. Aditi Thakur		
Curriculum Review Workshop	May 15, 2019	The two-year PDM curriculum was reviewed in consultation with select stakeholders	DMI Faculty Team		
Seminar on Evaluation Communication and Use- J-PAL and CLEAR	June 03, 2019	Organized a Knowledge sharing seminar on Evaluation Communication and Use	Prof. Sridhar Telidevara		
Delivered lecture on 'Buniyadi Shiksha Vartman Sandarv me'	May 29- June 05, 2019	At the workshop titled ''वर्तमान सन्दर्भ में स्वराज'' at Beej Vidyapeeth, Dehradun	Prof. Shankar Purbey		
MGNREGA Dissemination Workshops	May - June, 2019	Six workshops covering Munger, Patna, Gaya, Muzaffarpur and Bhagalpur Divisions were held in collaboration with RDD. The workshops were intended to disseminate the research findings of DMI study on 'Low uptake of MGNREGA in Bihar'.	Prof. Hemnath Rao H, Prof. Surya Bhushan, Prof. Sridhar Telidevara, Prof. Amrita Dhiman, Shri Suman Kumar, Shri Subodh Kumar		
IGC Conference "Strengthening State Effectiveness for Gender Inclusive Development"	09 August, 2019	Ashok K Lahiri, Member, 15th Finance Commission and Bina Agarwal, Professor of Development Economics and Environment, University of Manchester, shared their research on strategies for empowerment of rural women	Prof. Surya Bhushan		



WORI	WORKSHOPS/ CONFERENCES/ SEMINARS ATTENDED					
Activity	Date	Details	Participation			
Digital Identity Research Initiative of ISB, Hyderabad and IIM, Udaipur	13 August, 2019	Joint research proposal on 'Digital Payments Adoption by Retailers in Bihar'	Prof. Gaurav Mishra			
Attended MDP at IIM, Lucknow	02-06 September, 2019	Impact Assessment of Agriculture and Rural Development Projects	Prof. Amrita Dhiman			
Round Table Discussion at Centre for Catalysing Change	13 September, 2019	Anaemia among women and girls in Bihar	Prof. Amrita Dhiman			
Workshop on Exploring Opportunities for Promotion of Bio- fortified Varieties of Rice and Wheat in Bihar and Odisha	23 September, 2019	Organised by DMI, IFPRI, South Asia and HarvestPlus	Prof. Niraj Kumar Prof. Amrita Dhiman			
'Gandhi Vichaar Samaagam' organised by Education Department, Govt. of Bihar	03 October, 2019	Presented the progress of DMI's action research in Basic Education with a cluster 13 schools and 1 KGBV in West Champaran District	Prof. Aditi Thakur Prof. Shankar Purbey			
'The Relevance of Gandhian Educational Ideas and Experiments: Implications for Policy and Practices' organised by NIEPA, New Delhi	04-05 October, 2019	Paper presentation	Prof. Shankar Purbey Prof. Aditi Thakur			
Conference Paper on 'Understanding the response of community to waste management'.	14-15 December 2019	International Conference on Rural Development & SDG Governance' at DR. MCR HRD Institute, Hyderabad.	Prof. Amrita Dhiman			
AICTE- ATAL sponsored course on 'Blockchain Technology, Cryptocurrency and Beyond'	14-18 December, 2019	Conducted by IIT, Patna	Prof. Rajeshwaran S			
Participation in Ag Tech Ideathon	19 December 2019	Agtech Ideathon - organized by Deptt of Agri, Govt of Bihar	Prof. Amrita Dhiman, Prof. Rajeshwaran S Prof. Hemnath Rao H			



INVITED/ GUEST LECTURES					
Activity	Date	Details	Participation		
Development Readiness Week	April 01-05, 2019	 Address on 'What is it to be a Professional' by Mr. Mayank Manohar of the British Council, New Delhi Address by Dr. S. Siddharth, Principal Secretary to GoB (Finance) on the 'Development Issues and Institutions'. Address by Shri R. Poornalingam, IAS (Retd.) on 'Listening and Learning for Effective Development Management' Address by Shri R. K. Jha, Special Secretary, RDD on 'Spirituality and Development' 	DMI Faculty and PDM 04 batch		
Induction and Orientation for PDM 06 batch	June 17- 29, 2019	 Address by Dr. H K Mishra, Professor, IRMA on 'Managing Rural Development' Address by Shri S P Sinha, IAS (Retd.) on 'A World of Three Zeros' Address by Dr. B N Mishra, Chief Medical Officer, Patna University on 'Managing Health in Youth' Address by Shri Arvind Kumar Chaudhary, Secretary, RDD, GoB on 'DMI: Genesis and Concept' 	DMI Faculty and PDM 06 batch		





INVITED/ GUEST LECTURES			
Activity	Date	Details	Participation
Ek Mutthi Dhoop – Show on DD Bihar	June 19, 2019	Participated as a resource person on topic "Mahila Sashaktiran"	Prof. Amrita Dhiman
Faculty Development Programme	July 06, 2019	Delivered a faculty development programme on 'Academic Leadership' for the faculty team of Patna Women's College.	Prof. Hemnath Rao H
Development Practitioners Perspective" (DPP)	06-07 September, 2019	 Shri Srinivasa Ramanujam Annamalai, Development Consultant Prof. Ranjan Mohapatra, Editor-In-Chief, CSR Vision Shri Joe Madiath, Chairman, Gram Vikas Smt. Mahua Roy Choudhury Programme Coordinator-GKM (BRLPS - JEEVIKA) Shri Kumar Amit Lead CSR, Aditya Birla Group, Kolkata Shri Satish Babu, President & Co-founder, InApp Smt. Annie George, CEO, BEDROCK Shri Prasann Thatte, Head (M, L, & E), PCI Global, Patna 	DMI Faculty and Participants
Presentation on 'Good Governance for Rural Development'	17 October, 2019	Workshop on 'Aspirational Chatra: Building Capacities and Strengthening Development Practice' organized by Government of Jharkhand and TISS.	Prof. Hemnath Rao H
Issues and Process of Certification of Organic Produce	07 November, 2019	Training organized by ICAR- Agricultural Technology Application Research Institute (ATARI), Patna and CCS NIAM, Jaipur	Prof. Amrita Dhiman





INVITED/ GUEST LECTURES			
Activity	Date	Details	Participation
Business Analytics MDP for Calcutta Electricity Supply Corporation Professionals.	Nov. 28-30, 2019	Delivered sessions on Logistic Regression, Support Vector Machines, Forecasting Techniques	Prof. Sridhar Telidevara
Inaugural Address	10 December, 2019	Model Training Programme of the ICAR- Eastern Regional Complex on "Advances in marketing and Supply chain management of Agricultural produce"	Prof. Hemnath Rao H
Innovation Management 12 Dec, 2019 Eastern Re "Advances Supply cha		Training Organised by ICAR, Eastern Region, Patna on "Advances in marketing and Supply chain management of Agricultural produce"	Prof. Niraj Kumar
FPOs: Making them Successful	25 December 2019	Addressed Agriculture Coordinators at BAMETI, Patna	Prof. Amrita Dhiman

COMMITTEES/ CONSULTANCY			
Committee	Date	Participation	
Member of the Wetlands Committee of the Government of Bihar	December, 2019	Prof. Surya Bhushan	
Expert Committee of ICAR, New Delhi for Evaluating Social Science Research Proposals	February, 2020	Prof. Hemnath Rao H	





Funding Support from Government of Bihar

9.1 Corpus Support

The GoB has released a cumulative amount of Rs. 224.34 Crores till date including an amount of Rs. 100.25 crores in August, 2018, against the sanctioned amount of Rs. 316 Crores as per Sankalp No. सं०ग्रा०वि०-6 (SGSY/NRLM)-41/2013 -177366.

The release of funds and balances under relevant heads during the period 2019-20 are presented in the table below:

Table 9.1: Funds from Government of Bihar and Utilization

2019-20 (Figures in ₹)				
Budget Heads	Balance 01.04.2019	Grant Received	Utilized	Balance 31.03.2020
	(A)	(B)	(C)	(D= A + B - C)
Salaries, Allowances,	20,868,943	Nil	20,868,943	Nil
Benefits	3,987,926*	274,089*	4,262,015*	Nil
Acquisition	196,996,698	Nil	4,857,532	192,139,166
of Assets	11,284,677*	14,616,365*	Nil	25,901,042*
Other than Salaries Assets	147,531,433	Nil	51,889,632	95,641,801
Total	365,397,074	Nil	77,616,107	287,780,967
Total	15,272,603*	14,890,454*	4,262,015*	25,901,042*
Status of DMI Corpus Funds				
DMI Corpus Investment	1,000,000,000	Nil	Nil	1,000,000,000
Fund	98,194,888*	72,790,261*	Nil	170,985,149*
DMI Scholar Support Fund	100,000,000	Nil	Nil	100,000,000
	23,664,629*	8,488,835*	Nil	32,153,464
COMFED Scholar Support Fund	(4,008,000)	Nil	(9,895,000)	(13,903,000)

^{*} Interest earned

DMI expresses its gratitude to the Rural Development and other departments of the Government of Bihar for facilitating the availability of funds.



9.2 DMI Scholar Support Fund

A total amount of Rs. 84,45,000/- was earned as scholarship by the participants of PDM 2018-20 batch in their terms IV and V while an amount of Rs. 14,50,000/- was earned as scholarship by the participants of PDM 2019-21 in their terms I and II.

Table 9.2: Scholarship Support Structure

Criteria for Scholarship		
Grade Point Average (GPA)	Fee Waiver	
2.55 – 2.88	25% of Tuition Fee	
2.89 – 3.21	50% of Tuition Fee	
3.22 - 3.54	75% of Tuition Fee	
3.55 and above	100% of Tuition Fee	

10. Infrastructure

10.1 Transit Campus

The Institute continues to function at its transit campus in Udyog Bhawan, Second Floor, with learning spaces and classrooms, library, seminar hall, computer centre, offices and all other facilities required as per AICTE norms for conducting the PGDM programme. DMI thanks BIADA for allotting the spaces on rental basis in Udyog Bhawan, Patna. In addition, DMI has also rented approx. 4,000 Sq.ft. space at ground floor of the building and developed it into the modern learning spaces, offices and a canteen for conducting competency enhancement programmes.

10.2 Knowledge Centre

During the year under review, additions were made to the RFID enabled state-ofthe-art Knowledge Centre by way of books, journal article databases, print journals and magazines. The Knowledge Centre hosts 6,578 volumes of books comprising 6,319 titles, 3 journal article databases (EBSCO, EPWRF, Indiastat), 14 Indian and international journals in print format and 10,000 in electronic format, 13 magazines and 14 newspapers as on



March 31, 2020. In addition, it also houses 180 CDs and DVDs. The growth of the Knowledge Centre is a continuing process, and the resources are continuously updated.



10.3 Faculty Accommodation and Guest House

The Institute has also taken on lease a total of ten flats for faculty accommodation and for a transit guest house at Bailey Green Apartments, near Rupaspur Thana, Patna. The kitchen of the guest house also caters to the needs of a few resident faculty members on payment basis, as and when availed. All residential flats are equipped with necessary furniture and internet connectivity.

10.4 PDM Participants' Hostel

The Institute has established hostel facility with double occupancy accommodation for 120 PDM participants with good quality furniture, well-furnished discussion rooms and common rooms, a functional mess facility, internet access, etc. in 12,000 sqft of space hired in Hostel A (Ganesh Bhawan Complex) and 10,800 sqft of space hired in Hostel B (Shanti Bhawan Complex). Both the hostel blocks are situated in the heart of the city at Kadam Kuan area in Patna with 24 hrs security and power backup facility. All PDM participants are compulsorily required to stay in the hostel, given the residential nature of PDM Course.

10.5 DMI's Upcoming Permanent Campus

The Building Construction Department (BCD) of the Govt. of Bihar has agreed to develop the permanent campus of DMI on the request of the Rural Development Department (RDD) on the 15 Acre site at Bihta, procured from BIADA.



Figure 10.5: Upcoming DMI Campus



The progress during the year 2019-20 has been as follows:

Revised administrative approval of Rs. 250 Crore	29 th August, 2019
Work Awarded to Simplex Infrastructures Limited, Kolkata by the Building Construction Department (BCD) of the Govt. of Bihar	04 th September, 2019
Letter of acceptance issued to contractor in favour of Simplex Infrastructures Limited	09 th September, 2019
Work order placed on Simplex Infrastructures Limited, Kolkata	27 th December, 2019
Agreement Signed by BCD & Simplex Infrastructures Limited	06 th January, 2020
Mobilization advance paid to Simplex infrastructures Limited	12 th February, 2020
Barricading of construction site done	28 th February, 2020
Soil testing of construction site done	25 th March, 2020

11. Governance

At the 19th Meeting of the Board of Governors (BoG) of the Development Management Institute Society (DMIS) held on the 8th July 2019, the Chairman informed that his term of office was due for completion on the 15th March 2020. The Chairman also clarified that the Rules and Regulations of DMIS do not provide for reappointment of the President of Society and Chairman, BoG beyond two terms. The BoG took note of the above statement of the Chairman and decided to constitute a Search Committee for appointment of the next Chairman, BoG to succeed Shri Anup Mukerji. Shri Arvind Kumar Chaudhary agreed to serve as the Chairman of the Search Committee with Smt. Renana Jhabvala and Prof. Shekhar Chaudhuri as Members of the Committee and identified Shri R.J.M. Pillai, Former Chief Secretary to the Government of Bihar as providing the best fit for the role of Chairman, BoG, DMI. Shri Pillai had extensive experience in public and development matters. During his long and illustrious career, he had been instrumental in incubation of a number of institutions. The Search Committee assessed that Shri Pillai would be able to provide needed support and guidance to the Director of DMI. After seeking the concurrence of Shri Pillai, the Search Committee unanimously recommended Shri R.J.M. Pillai to be invited to Chair the BoG of DMIS. Shri Pillai formally communicated his acceptance of the invitation on the March 6, 2020 and he formally assumed charge as Chairman, BoG on the March 16, 2020.



11.1 Constitution of Three Sub-Committees of the Board of Governors

Based on the concept note for strengthening BoG's oversight of DMI, three sub-committees of the BoG were constituted as follows:

- 1) Sub Committee of the Board of Governors for Academic Quality Assurance (AQA) under the Chairmanship of Prof. Shekhar Chaudhuri.
- 2) Sub Committee of the Board of Governors on Audit, Finance and Accounts (AFA) under the Chairmanship of Smt. Shikha Srivastava. The revised Finance and Accounts (F&A) Manual of DMI is approved, after comprehensive reviewing of F&A Manual of 2015 to provide for deeper financial prudence and also to address the growing functional needs of the Institute.
- 3) Sub Committee of the Board of Governors for Faculty Development and Human Resources (FDHR) under the Chairmanship of Prof. Shekhar Chaudhuri. The Chairman of the Sub-committee on FDHR has initiated review of the revised Human Resources (HR) Manual and it is in the process of finalisation.

12. Human Resources

DMI recruited one faculty member, thirteen non-teaching staff and four Consultants during the year 2019-20. In addition, Prof. (Dr.) Mira Tiwari from University of East London has been offered the role of visiting professor at DMI. The following table provide details of Faculty, Managers and Staff members serving DMI as on March 31, 2020:

12.1 Faculty

Sl. No.	Name	Designation
1.	Hemnath Rao Hanumankar	Senior Professor and Director
2.	Niraj Kumar	Senior Professor and Dean
3.	S. Rajeshwaran	Senior Professor
4.	Surya Bhushan	Associate Professor
5.	Sridhar Telidevara	Associate Professor
6.	Shankar Purbey	Associate Professor
7.	Debashish Kundu	Associate Professor
8.	Aditi Thakur	Assistant Professor
9.	Amrita Dhiman	Assistant Professor
10.	Geetika Varshneya	Assistant Professor
11.	Gaurav Mishra	Assistant Professor





12.2 Managers, Consultants and Staff

Sl. No.	Name	Designation
1.	Suman Kumar	Manager (Administration)
2.	Manish Kumar	Manager (Finance and Accounts)
3.	Subodh Kumar	Manager (CEP)
4.	M.S.Jambunathan	Manager (ITeS)
5.	Anup	Consultant (Civil)
6.	Nidhi Kumari	Secretary (Library)
7.	Abhay Avichal	Secretary (PDM)
8.	Shashi Shankar	Assistant (Purchase and Stores)
9.	Sumit Kumar Gupta	Accountant
10.	Ranjeet Kumar	Accountant
11.	Ehsan Alam	Maintenance Engineer
12.	Akshay Kamal Pandey	Project Associate
13.	Gourav Dutta	Project Associate
14.	Abhishek Saurav	Project Associate
15.	Nermin Khan	Project Associate
16.	Mano Shankar Kumar	Project Associate
17.	Rohit Kumar Singh	Project Associate
18.	Rahul Kumar	Project Associate (Admissions)
19.	Devesh Kumar Giri	Project Associate (Buniyadi Vidyalaya)
20.	Prabhakar Kumar	Project Associate (Buniyadi Vidyalaya)
21.	Aman Raj	Project Associate (Gram Panchayats)
22.	Madhurima Raj	Consultant - Documentation and Communication (WASH Observatory)
23.	Tanwir Ahmad	Consultant – Social Survey (WASH Observatory)
24.	Afzal Noor	Research Assistant (WASH Observatory)



12.3 Visiting Resource Persons

DMI invited experienced development practitioners, academics and administrators to share their experience and learning with the PDM participants, faculty, manager and staff members during the current year. The invitees included:

- Shri Radha Kishor Jha, Retd. IAS
- Ms. Rohini Mukherjee, Chief Policy Officer, Naandi Foundation
- Mr. Amrut Bang, Programme lead at NIRMAN
- Prof. Ganesh Pandey, CNLU, Patna
- > Prof. Manesh Choubey, Sikkim University
- Prof. Ahindra Chakrabarti, Great Lakes Institute of Management, Gurgaon
- Shri Manoj Prabhakar, Better World Foundation
- Dr. Agyeya Tripathi, Consultant
- Prof. Sudarshan Naidu, Co-founder, S N University, Greater Noida
- > Dr. Mousumi Padhi, XIMB, Bhubaneswar
- Mr Rakesh Kumar. Co-founder. Gramshree
- Shri Shyamal Gupta, CBO, National Collateral Management Services Limited, Mumbai
- Shri Liby T Johnson, Executive Director of Gram Vikas, Bhubaneswar
- Mr. Anindo Banerjee, PRAXIS
- Ms. Anamika, St Xaviers College, Patna
- Prof. Kumar Thangavelsamy, Associate Professor, XSRM, Bhubaneswar
- Prof. Punam Singh, Patna University
- Shri Sunil Jha, Consultant, UNICEF, Patna
- Dr. B N Mishra, CMO, World University Services Health Centre, Patna University
- Ms. Minati Chaklanvis, News Anchor, Doordarshan, Patna
- Dr. Pryadarshnini Narain, Patna University
- Mr. Ravi Dhanuka, i-saksham
- ➤ Ms. Neelima Khetan, Ex-CEO of Seva Mandir
- Ms. Pooja Kaul, Founder and MD, Organiko
- > Dr. Ramnath Jha, Retd. IAS
- > Shri Prabhakar Sinha, UNICEF, Patna
- Shri Rajeev Kumar, UNICEF, Patna





- Shri Indraneel Ghosh, Consultant, UNICEF, Patna
- Ms. Ranjana Das, Oxfam India
- Shri Gautam Basu , Consultant, UNICEF, Patna
- Shri Sudhakar Reddy , UNICEF, Patna
- Ms. Mona Sinha, UNICEF, Patna
- Shri Banku Bihari Sarkar, UNICEF, Patna
- Shri P.N.Rai, Honorable Member BSDMA, Retd. DG, Fire & Home Guard
- > Dr. Gagan, Deputy Secretary, GAD
- > Dr. Madhubala, Project Officer, BSDMA
- Dr. Satandra, Retd. IFS
- Shri Ghanshyam Mishra, UNICEF, Patna
- Shri Anil Kumar, Program Coordinator, ADPC, Patna
- Ms. Seema Singh, Capacity Development Specialist, ADPC, Patna
- Mr. Saurabh Shukla, State Program Manager, PCI, Patna

13. Road Ahead

13.1 PDM and Fellow Programme

DMI is keen to seek accreditation of the National Board of Accreditation (NBA) and launch a fellow programme soon.

13.2 Experiential Learning

Given the praxis oriented nature of development management learning that DMI has adopted, both the numbers and diversity of Development Organisation's will be expanded in the months ahead to ensure that participants will complement the quality and richness of classroom learning with the practical hands-on exposure to field realities.

13.3 Research Activity

The focus of DMI is largely on action research. In addition to the ongoing action research projects in Basic Education and Panchayati Raj, DMI is keen to implement similar initiatives in the areas of Water and Sanitation and Sustainable Livelihoods. Yet, wherever possible, a faculty team of DMI would also pursue basic research on interdisciplinary issues of relevance to the development sector, particularly with a view to inform public policy.



13.4 Competency Enhancement Programmes (CEPs)

To contribute significantly to institution and capacity building in development sector, the mix of CEP's and the design of post experience teaching processes will be enriched with case study material generated within DMI and also drawn from external sources. DMI helps to expand the CEP footprint across the Country and also invite participants from other developing Countries to participate in CEPs.

13.5 Centre of Excellence in Disaster Management (CoE-DM)

The Centre of Excellence in Disaster Management will be operationalised and developed into an inter-disciplinary Knowledge hub that can support Public Policy formulation, Capacity building and Leadership development towards disaster risk reduction within and outside the State of Bihar.

13.6 Public Lectures

DMI proposes to organise public lectures on contemporary themes reflecting the issues and challenges in the development sector. The Development Practitioners' Perspective (DPP) sessions will be organised with access to invitees outside DMI once the Institute moves to its permanent campus, so that the interactive lectures organised during the DPP take the shape of public lectures.

14. Random Glimpses of DMI

14.1 DMI's Greening Drive at Bihta Campus Site

Following the 'Jal-Jivan Hariyali' initiative of the Government of Bihar and the guidelines issued by the Government of India, advising each academic institution in the country to take up a tree plantation drive under the banner, 'One Student, One Tree', the Development Management Institute (DMI), Patna organized a tree plantation programme. The event was organized on the 11th



August, 2019 at Bihta on the 15 acre site where DMI's permanent campus is coming up.



The inaugural sapling was planted by Shri Anup Mukerji, Chairman, BoG, DMI followed by planting of one sapling each by the entire team of Faculty, Managers, Staff and over a hundred participants. The planting material was a mix of timber, flowering and fruit bearing perennials like Mahogany, Neem, Gulmuhar, Jhadul, Amaltas, Kachnar, Guava, Amla etc.

14.2 Flash-mob Dance Programme



12th On December. 2019. the participants of PDM06 batch performed a flash-mob dance programme at the Saras Mela organised by Jeevika in the Gandhi Maidan, Patna, to spread the social awareness on various development themes.

14.3 DMI Family Retreat 2020

A three day retreat was organised during January 25 to 27, 2020 at Rajgir, Bihar. This retreat

along with family members helped Team DMI to;

- Know each other better at a personal level.
- Enhance interdependence and bonding to create high performing teams.
- Discover oneself to contribute more effectively to success of teams.



14.4 Farewell to Shri Anup Mukerji, Founder Chairman, BoG and Welcome to Shri R J M Pillai as Chairman BoG



On March 13, 2020 an official dinner was organised to bid farewell to Shri Anup Mukerji, Founder Chairman, BoG and to welcome Shri R I M Pillai, as the new Chairman, BoG, DMIS.





V. Rohatgi & Co. **Chartered Accountants** 317, Ashoka Place, Exhibition Road, Patna - 800 001. Mob :- +91-9334101102 E-mail :- ca.arohatgi@gmail.com

Statutory Audit Report

2019-2020





V. ROHATGI & CO. CHARTERED ACCOUNTANTS

317, Ashoka Palace, Exhibition Road. Patna -800001.

Email: ca.arohatgi@gmail.com Mobile No.: 9334101102

INDEPENDENT AUDITOR'S REPORT

The Members of Development Management Institute Society, Second Floor, Udyog Bhawan, East Gandhi Maidan, Patna-800004.

Report on the Audit of Financial Statements

Opinion

We have audited the financial statements of Development Management Institute Society, Patna ("the Entity"), which comprise the Balance Sheet at March 31st 2020, the Income & Expenditure Account and statement of Cash Flows for the year then ended, and notes to the financial statements, including a summary of significant accounting policies and other explanatory information.

In our opinion, the accompanying financial statements give a true and fair view of the financial position of the entity as at March 31, 2020, and of its financial performance and its cash flows for the year then ended in accordance with the Accounting Standards issued by the Institute of Chartered Accountants of India (ICAI).

Basis for Opinion

We conducted our audit in accordance with the Standards on Auditing (SAs) issued by ICAI. Our responsibilities under those standards are further described in the Auditor's Responsibilities for the Audit of the Financial Statements section of our report. We are independent of the entity in accordance with the Code of Ethics issued by the Institute of Chartered Accountants of India (ICAI) together with the ethical requirements that are relevant to our audit of the financial statements in India, and we have fulfilled our other ethical responsibilities in accordance with these requirements. We believe that the audit evidence we have obtained is sufficient and appropriate to provide a basis for our opinion.

Responsibilities of Management and Those Charged with Governance for the

Management is responsible for the preparation and fair presentation of the financial statements in accordance with the aforesaid Accounting Standards, and for such internal control as management determines is necessary to enable the preparation of financial statements that are free from material misstatement, whether due to fraud or error. In





V. ROHATGI & CO. CHARTERED ACCOUNTANTS

317, Ashoka Palace, Exhibition Road, Patna -800001.

Email: ca.arohatgi@gmail.com Mobile No.: 9334101102

preparing the financial statements, management is responsible for assessing the entity's ability to continue as a going concern, disclosing, as applicable, matters related to going concern and using the going concern basis of accounting unless management either intends to liquidate the entity or to cease operations, or has no realistic alternative but to do so.

Those charged with governance are responsible for overseeing the entity's financial reporting process.

Auditor's Responsibilities for the Audit of the Financial Statements

Our objectives are to obtain reasonable assurance about whether the financial statements as a whole are free from material misstatement, whether due to fraud or error, and to issue an auditor's report that includes our opinion. Reasonable assurance is a high level of assurance, but is not a guarantee that an audit conducted in accordance with SAs will always detect a material misstatement when it exists. Misstatements can arise from fraud or error and are considered material if, individually or in the aggregate, they could reasonably be expected to influence the economic decisions of users taken on the basis of these financial statements.

As part of an audit in accordance with Standards on Auditing, we exercise professional judgment and maintain professional skepticism throughout the audit. We also:

- · Identify and assess the risks of material misstatement of the financial statements, whether due to fraud or error, design and perform audit procedures responsive to those risks, and obtain audit evidence that is sufficient and appropriate to provide a basis for our opinion. The risk of not detecting a material misstatement resulting from fraud is higher than for one resulting from error, as fraud may involve collusion, forgery, intentional omissions, misrepresentations, or the override of internal control.
- Obtain an understanding of internal control relevant to the audit in order to design audit procedures that are appropriate in the circumstances, but not for the purpose of expressing an opinion on the effectiveness of the entity's internal control.
- Evaluate the appropriateness of accounting policies used and the reasonableness of accounting estimates and related disclosures made by management.
- Conclude on the appropriateness of management's use of the going concern basis of accounting and, based on the audit evidence obtained, whether a material uncertainty exists related to events or conditions that may cast significant doubt on the Entity's ability to continue as a going concern. If we conclude that a material uncertainty exists, we are required to draw attention in our auditor's report to the related disclosures in the financial statements or, if such disclosures are inadequate, to modify our opinion. Our conclusions are based on the audit evidence obtained up to the date of our auditor's report. However, future events or conditions may cause the Entity to cease to continue as a going concern.





V. ROHATGI & CO. CHARTERED ACCOUNTANTS

Place: Patna

Date: 25/08/2020

317, Ashoka Palace, Exhibition Road, Patna -800001.

Email: ca.arohatgi@gmail.com Mobile No.: 9334101102

· Evaluate the overall presentation, structure and content of the financial statements, including the disclosures, and whether the financial statements represent the underlying transactions and events in a manner that achieves fair presentation.

Report on Other Legal and Regulatory Requirements

We report as under:

- We have sought and obtained all the information and explanations which to the best of our knowledge and belief were necessary for the purpose of our audit;
- in our opinion, proper books of account as required by law have been kept by the Development Management Institute, Patna so far as appears from our examination of those books;
- the Balance Sheet, the Statement of Income and Expenditure, dealt with by this Report are in agreement with the books of account.

PATNA

FOR V. ROHATGI & CO.

Chartered Accountants

CA Ashish Rohatgi Partner

(Membership No. 401574) UDIN: 20401574AAAABN6963



DEVELOPMENT MANAGEMENT INSTITUTE SOCIETY Second Floor, Udyog Bhawan Campus, East Gandhi Maidan, Patna-800004

BALANCE SHEET AS AT 31-03-2020

Rupees

SOURCES OF FUNDS	Schedule	Current Year	Previous Year
UNRESTRICTED FUNDS			
Corpus	1	411,360,834.15	406,503,301.60
General Fund	2	205,828,885.51	228,304,297.75
Designated/Earmarked Funds	3	1,303,138,612.54	1,221,859,517.95
RESTRICTED FUNDS	4	218,040,207.60	233,138,245.94
Accumulated Depreciation Fund		59,575,232.71	49,863,917.91
LOANS/BORROWINGS	5		
Secured			
Unsecured		-	
CURRENT LIABILITIES & PROVISIONS	6	9,129,549.00	8,477,914.00
TOTAL		2,207,073,321.51	2,148,147,195.14
APPLICATION OF FUNDS			
FIXED ASSETS			
Tangible Assets	7	411,360,834.15	406,503,301.60
Intangible Assets		-	-
Capital work in progress			
INVESTMENTS	8		
Long Term		1,683,005,281.00	1,524,256,894.00
Short Term		9,166,986.00	125,387,790.00
CURRENT ASSETS	9	6,912,501.33	2,146,602.12
LOANS, ADVANCES & DEPOSITS	10	96,627,719.03	89,852,607.43
TOTAL		2,207,073,321.51	2,148,147,195.1
Significant Accounting Policies	22		
Notes forming part of Accounts	23		

For Development Management Institute Society

Manager (F & A)

Development Management Institute

PATNA

Patna

D.M.

Date:-25/08/2020

Secretary

For V Rohatgi & Co. (Chartered Accountants)

FRN No-000980C

CA. Ashish Rohatgi

Partner

M No.401574

UDIN:- 20401574AAAABN6963

AATGI



DEVELOPMENT MANAGEMENT INSTITUTE SOCIETY Second Floor, Udyog Bhawan Campus, East Gandhi Maidan, Patna-800004

INCOME AND EXPENDITURE ACCOUNT FOR THE YEAR ENDED ON 31.03,2020

			Cı	rrent Year (1-Apr'19 to 3	I-Mar' 20)	7	Rupees Previous Year
	Unrestricted Funds Restricted Funds Total				Tarana -	(April 18 to March 19)	
Particulars	Schedule	Corpus	Designated Funds	General Funds	Restricted Funds	Total	Total
INCOME	T						
Academic Receipts	11			31,962,453.80		31,962,453.80	24,833,107.50
Grants & Donations	12		9,895,000.00	-3,629,295.12	50,735,665.61	57,001,370.49	58,341,748.34
Income From Investments	13			16,943,991.42		16,943,991.42	12,833,351.91
Other Incomes	14			16,007,291.46		16,007,291.46	20,979,468.35
TOTAL (A)			9,895,000.00	61,284,441.56	50,735,665.61	121,915,107.17	116,987,676.09
EXPENDITURE							
Staff Payments & Benefits	15				50,735,665.61	50,735,665.61	37,658,986.78
Academic Expenses	16		9,895,000.00	12,176,824.34		22,071,824.34	25,966,109.98
Administrative and General Expenses	17			25,450,703.97		25,450,703.97	27,972,033.19
Transportation Expenses	18			1,907,172.00		1,907,172.00	2,003,239.00
Repairs & Maintenance	19			961,770.79		961,770.79	1,632,062.20
Finance Costs	20	-					
Other Expenses	21			10,893,160.14		10,893,160.14	10,152,340.18
Depreciation				9,894,810.32		9,894,810.32	11,602,904.77
TOTAL (B)		-	9,895,000.00	61,284,441.56	50,735,665.61	121,915,107.17	116,987,676.10
Balance being excess of Income over							
Expenditure (A-B) Transfer to / from Designated fund							
Building fund Others							
(specify)					-		-0.00
Balance Being Surplus (Deficit) Carried to General Fund							-0,00
Significant Accounting Policies	22						
Notes forming part of Accounts	23						

(2)

For Development Management Institute Society

Secretary 208 PATNA

Date:- 25/08/2020

Manager (FA & A) **Development Management Institute**

PATNA

For V Rohatgi & Co. (Chartered Accountants) FRN No-000980C

MATGIA

PATNA

CA. Ashish Rohatgi Partner

M No.401574

UDIN:- 20401574AAAABN6963



Schedules Forming Part of Balance Sheet as at 31/03/2020.

Schedule -1: CORPUS - DMIS		
Particulars	Current Year	Previous Year
Balance as at Beginning of Year	406,503,301.60	403,360,487.00
Add: Contribution towards Corpus equivalent to Addition to Fixed Assets	4,857,532.55	3,142,814.60
	411,360,834.15	406,503,301.60
Deduct: Assets Written Off during the year created out of Corpus		
Balance at the Year End	411,360,834.15	406,503,301.60

Schedule -2:	GENERAL FUND							
Particulars	Curre	ent Year (2019-20)		Previous Year (2018-19)				
Particulars	RDD Fund	Other Fund	Total Fund	RDD Fund	Other Fund	Total Fund		
Balance as at beginning of the year	147,531,432.56	80,772,865.19	228,304,297.75	2,778,217.11	33,729,842.19	36,508,059.30		
Add : Transferred from Asset Creation Fund (See Note)	100			1.02: 7:5		-		
Add : Contribution towards General Fund				500,000,000.00		500,000,000.00		
Add/(Deduct): Balance of Net Income/(Expenditure) transferred from the Income & Expenditure Account	(51,389,631.24)	55,018,926.36	3,629,295.12	(55,246,784.55)	47,043,022.99	(8,203,761.56		
	96,141,801.32	135,791,791.55	231,933,592.87	447,531,432.56	80,772,865.19	528,304,297.75		
Less : Amount transferred to DMI Corpus Investment Fund			~	300,000,000.00		300,000,000.00		
Less : Amount transferred to DMI Scholar Support Fund		0.00	-					
Less : Amount transferred to DMI General Fund (BDO Training Fee)	500,000.00		500,000.00					
Less : Amount transferred to DMI Salary Fund		25,604,707.36	25,604,707.36					
Balance at the year end	95,641,801.32	110,187,084.19	205,828,885.51	147,531,432.56	80,772,865.19	228,304,297.75		

(i) Figure in item 'Balance of Net Income/(Expenditure) transferred from the Income & Expenditure Account' under the head "Other Fund" represents

the contract of the contract o	Current Year	Previous Year
Academic Receipts	31,962,453.80	24,833,107.50
Income From Investments	16,943,991.42	12,833,351.91
Other Income	16,007,291.46	20,979,468.35
	64,913,736.68	58,645,927.76
.ess : Depreciation	9,894,810.32	11,602,904.77
	55,018,926.36	47,043,022.99
		(3)

D.M.I. Society PATNA





Schedule -3:		D	ESIGNATED / EA	RMARKED FUN	NDS	
		TO	FAT			
Particulars	DMI Corpus Investment Fund		DMI Scholar Support Fund		TOTAL	
1700 700 700 700	Principal	Interest	Principal	Interest	Current Year	Previous Year
a. Opening Balance of the Funds	1,000,000,000.00	98,194,888.50	100,000,000.00	23,664,629.44	1,221,859,517.94	847,727,693.87
b. Additions to the Funds:			STANTES PARK		500000000000000000000000000000000000000	
i Donations / Grants			9,895,000.00		9,895,000.00	315,114,000.00
ii Income From Investments made of the Funds		31,147,809.36		5,060,675.03	36,208,484.39	30,837,931.74
iii Accrued Interest on Investments of the Funds		41,642,450.72		3,428,159.49	45,070,610.21	40,688,892.34
iv Other additions (Specify)					-	
Total (a+b)	1,000,000,000.00	170,985,148.58	109,895,000.00	32,153,463.96	1,313,033,612.54	1,234,368,517.95
i Capital Expenditure - Fixed Assets						
- Others					-	-
Total i.	*				7.	
ii Revenue Expenditure					- 5 I	
- Salaries, Wages etc						
- Rent						
 Other/ Scholar Support (From COMFED) 			9,895,000.00		9,895,000.00	12,509,000.00
Total ii.	- 2	27	9,895,000.00		9,895,000.00	12,509,000.00
Total (c)			9,895,000.00		9,895,000.00	12,509,000.00
Net Balance as at Period End (a+b-c)	1,000,000,000.00	170,985,148.58	100,000,000.00	32,153,463.96	1,303,138,612.54	1,221,859,517.95

Schedule -4:	RESTRICTED FUNDS							
7.55.518.51		Fund Wise I	TOTAL					
Particulars	Salary Fund				Asset Creation Fund			
	Principal	Interest	Principal	Interest	Current Year	Previous Year		
a. Opening Balance of the Funds	20,868,943.22	3,987,926.91	196,996,698.40	11,284,677.41	233,138,245.94	-238,461,183.93		
b. Additions to the Funds:								
i Donations / Grants		- 1				502,500,000.00		
ii Income From Investments made of the Funds		274,088.12		3,504,431.45	3,778,519.57	3,568,224.96		
iii Accrued Interest on Investments of the Funds		-		11,111,932.89	11,111,932.89	6,333,006.29		
iv Other additions (Transferred from DMI other fund)	25,604,707.36			-	25,604,707.36			
Total (a+b)	46,473,650.58	4,262,015.03	196,996,698.40	25,901,041.75	273,633,405.76	273,940,047.32		
c. Utilisation / Expenditure towards objectives of Funds.								
i Capital Expenditure		- 1	4 050 530 55		4 047 437 44	2 1 4 2 9 1 4 6 6		
- Fixed Assets			4,857,532.55	*	4,857,532.55	3,142,814.60		
			-	(*)				
Total i.			4,857,532.55		4,857,532.55	3,142,814.60		
ii Revenue Expenditure			120000000000000000000000000000000000000	- 1				
- Salaries, Wages etc	46,473,650.58	4,262,015.03			50,735,665.61	37,658,986.78		
- Rent	CANCEL CONTROL	(100,000,000,000,000,000		575				
- Other Administrative Expenses		-						
Expenses adjusted from DMI Other Fund	46 477 660 69	4,262,015.03			FO 775 (FE 6)	43 369 663 OV		
Total ii.	46,473,650.58		4 060 633 66		50,735,665.61	43,258,563.00		
Total (c)	46,473,650.58	4,262,015.03	4,857,532.55	25 001 041 75	55,593,198.16	40,801,801.38		
Net Balance as at Year End (a+b-c)	0.00		192,139,165.85	25,901,041.75	218,040,207.60	233,138,245.94		







	Particulars	Current Year	Previous Year
1	Central Government	-	-
2	State Government (Specify)		
3	Financial Institutions		
	a) Term Loans		
	b) Interest Accured and due	21	
4	Banks:		1 7
	a) Term Loans		-
	b) Interest Accured and due		
5	Other Institutions and Agencies	-	
6	Debentures and Bonds	-	
7	Others (Specify)	*	-
		-	-

	Particulars	Current Year	Previous Year
1	Central Government	-	-
2	State Government (Specify)		
3	Financial Institutions		
	a) Term Loans	2	
	b) Interest Accrued and due	-	-
4	Banks:		
	a) Term Loans	_	
	b) Interest Accured and due	-	-
5	Other Institutions and Agencies	-	-
6	Debentures and Bonds	-	-
7	Fixed Deposits	-	
8	Others (Specify)	-	-
		_	

(5)











विकास प्रबंधन संस्थान Development Management Institute

Sche	dule -6: CURRENT LIABILITIES & PROVISIONS		
1	Separate Classification of Current Liabilities having more than 10% or more	e of the Total Curren	t Liabilities:
2	Caution Money		
"	From Current Students		
	From Ex-Students		
3	General Current Liabilities	C	Previous Year
A	Particulars Current Liabilities	Current Year	Previous rear
1	Deposits from Staff		
2	Deposits from Students	1,050,000.00	740,000.00
3	Sundry Creditors		
	a For Goods & Services b Others (As Annexure in below mentioned)	2 847 621 00	2 055 452 00
	b Others (As Annexure in below mentioned) c Performance Security	2,847,621.00	2,955,452.00
	Performance Security Use Fabricators Pvt. Ltd.	129,265.00	129,265.00
	Performance Security Finesse Enterprises P Ltd.	44,732.00	44,732.00
	Performance Security Rai Caterer & Contractor	100,000.00	100,000.00
	Performance Security Rock Intelligence & Securities P Ltd	200,000.00	200,000.00
	Performance Security Security Deposit- Rakshak Securitas P	316,075.00	
	Performance Security Security Deposit- Ravi Travels	150,001.00	
	Performance Security Security Deposit- Service Master Clear	222,334.00	
4	Advances Received		
5	Interest Accured but not due on:		
	a Secured Loans / Borrowings		
	b Unsecured Loans / Borrowings		
6	Statutory Liabilities: (GPF, TDS, WC Tax, CPF, GIS, NPS,GST):		
	a Overdue b Others		
	b Others TDS Payable	731,629.00	952,058.00
	NPS Payable	423,872.00	378,904.00
	EPF Payable	633,708.00	535,668.00
	GST Payable	665,183.00	218,490.00
	GPF and GIS Payable	6,120.00	6,120.00
	Professional Tax Payable	-	2,000.00
7	Other Current Liabilities		
	a Salaries	82,141.00	82,557.00
	b Receipts against Sponsored Projects		
	c Unspent Contribution received from UNICEF		555,367.00
	d Receipts against Sponsored Fellowships & Scholarships		
	e Unutilised Grants		
	f Grants in Advance		
	g Other Funds h Other Liabilities(Duty and taxes)		
	I Payable to Staff's	8,258.00	
	J Information fees	104.00	20.00
	J Unspent Contribution received from Education Deptt	95,869.00	625,847.00
	1 Term Fee Payable	236,000.00	141,201.00
	TOTAL A	7,942,912.00	7,667,681.00
(())			
B	Provisions		
	1 For Taxation		
Manager (F &	A) 2 Gratuity		
IVICATION OF THE PROPERTY IN	3 Superannuation / Pension		
Development Management In	4 Accumulated Leave Encashment	107 972 00	160 922 00
PATNA	5 Audit Fee Payable 6 Trade Warranties / Claims	107,872.00	160,832.00
	7 Other (Specify)		
	a. Vehicle Hire Charges	438,637.00	178,103.00
	b. EPF Consultancy Fee	2,000.00	4,000.00
Ann A	c. Electricity Charge	72,387.00	148,567.00
UHA (I)	d. Outsource staffs & Other	512,866.00	296,231.00
Secretary	e. Consultancy Expenses Payable	TGI & 52,875.00	22,500.00
Deci comis	TUSTED TO A	1,186,637.00	810,233.00
D.M.I. Societ	TOTAL (A+B)	9,129,549.00	8,477,914.00
PATNA			
	(6)	1	





1		of Sundry Creditors.	Consent Vens	Bessieur Venn
1	SI No	BSNL	Current Year 5,152.00	Previous Year 5,097.00
		BIADA	16,200.00	27,500.00
1		Touchstone Pvt Ltd	-	72,919.00
1		Indian Post Services	13,092.00	21,695.00
1	5	Ocean Vision advertising and Event		93,975.00
1		Debaraj Behera		84,709.00
1		Chaitra G Krishna		6,000.00
		Dr Shekhar Seshadri		18,000.00
1		Durja Creation		100,649.00
}		Gyan Ganga Creation Harendra Thakur		4,295.00
+		Hotel Chanakya	-	5,207.00 11,686.00
1		Krishna Collection		17,360.00
1		Mousumi Padhi	- :	13,500.00
1		Ahindra Chakraborty		27,000.00
1		Ankur Restaurant		15,435.00
1	17	India Marketing	-	42,746.00
[18	Patna Audio Visuals		243,161.00
1		M/s Zzeitgeist		54,000.00
1		Nikita Kumari	4,000.00	6,000.00
		Nikamal Ltd		62,500.00
-	_	Pandey Ganesh Prasad Dattinutes Refringration & Electrical work	-	27,000.00
-		Patliputra Refrigeration & Electrical work Patliputra Samarpan Nesh Inn		10,000.00
1	_	Prachar Prasar	-	19,440.00 22,140.00
1		Rastriya Prakashan Sansihan		53,643.00
1		Rishan Hospitality and Services Pvt Itd		1,940.00
1		Shaleeni Kumari	-	13,300.00
1	200	Sheila Ramaswamy		20,798.00
1	30	Siddhartha Advertising	117,628.00	225,640.00
1		Sunny Star Hotels Pvt ltd(The Panache)		18,904.00
[Tech Carat Consultancy Services		100,796.00
[The Pine		300.00
		Vipin Consultant		10,000.00
1		Upwan Vatika		7,738.00
1		Ajay Kumar Electrician Bhithiharwa Project		500.00
-		Rai caterers & Contractor	16,177.00	1,489,879.00
-		Amit Book Depot	36,410.00	
1		Books World	97,419.00	
1	- 10	Content Services and Publishing Pvt Ltd	7,875.00	
1		Dr Agyeya Tripathi	135,000.00	
		Economic & Political Weekly	35,950.00	
		Finesse Enterprises Pvt Ltd .	18,751.00	
		Gagan	20,000.00	
	-	Gautam Basu	10,000.00	
		GetMyUni Education Services Pvt. Ltd.	114,084.00	
		Ghanshyam Mishra	5,000.00	
		Harendra Thakur-Milk Supplier	3,999.00	
-		Hotel Chanakya Hotel Maurya	7,267.00	
	51	Indranell Ghosh	52,142.00 20,000.00	
	53	Kiran Devi	2,700.00	
	54	Madhu Bala	5,000.00	
	55	Mahua Roy Choudhary	10,000.00	
	56	McGraw Hill	55,369.00	
		Monaf Stores	601.00	
		Mr Paras Nath Rai	15,000.00	
1	59	Mr Satendra	5,000.00	
	60	M/s Super Tour & Travels	23,890.00	
		Niranjan Tiwari (Data Entry HH Survey)	8,415.00	
	-10	Patsan Graphic	144,205.00	
-	63	Sage Publication India Pvt Ltd Schneider Electric IT Business India Pvt Ltd	36,882.00	
-	64	Schneider Electric IT Business India Pvt Ltd Sharp Computers	34,800.00 71,595.00	
	65	Shashank Shekhar (Symposium)	40,500.00	
	66	Shri Anil Kumar	5,000.00	
1	68	Sushant Kumar-MDM Consultant	54,000.00	
1	69	Touchstone Pvt Ltd	55,559.00	14 (E 9 4)
-	70	Upwan Vatika	9,764.00	Manager (F & A)
	71	Virendra Kumar	800.00	Development Management Institute
-	72	Vivek Anand	10,000.00	Development Management institute
		Zion Air Conditioning and Refrigeration	4,720.00	PATNA
	73		1 550 00	U STREET, CT
1	74	Reliance JIO Infocomm	4,559.00	
	74 75	Pratham Education Foundation	Q.505,772.00	
ring	74 75	Pratham Education Foundation	Q.585,772.00	
ryis	74 75	Pratham Education Foundation	Q.585,772.00	2,955,452.00
rys	74 75	Pratham Education Foundation	Q.505,772.00	2,955,452.00
aryis ciety A	74 75	Pratham Education Foundation	2,847,621.00	2,955,452.00



		GROSS	GROSS BLOCK		The second of the	DEPRECIATION	TION		NET BLOCK	SLOCK
DESCRIPTION	Cost / Valuation as at Beginning of the Year	Additions during the Year	Deductions during the Year	Additions during the Deductions during Cost / Valuation at the Year	Cost / Valuation as at Beginning of Year	Additions during the Year	Adjustment during the Year	Cost / Valuation at the Year end	As at the current Year	As at Previous Year
	٧	B	3	D=A+B-C	Ε	A	9	H = E+F-G	I = D - H	
Land:										
a) Freehold							٠	٠		
b) Leasehold	319,913,557.00			319,913,557.00					319,913,557.00	319,913,557.00
II Buildings				W TO					•	*
a) On Freehold Land	92							•		
a) On Leasehold Land	J.							•	*	
c) Ownership Flats / Premises.	3000			3.8	9		S	9		
d) Superstructures on Land not	. 8			*	•					
belonging to educational										
Institutions										•
III. Plants, Machinery &	•		•	*5			ē			**
Equipments				2.*.	,					
IV. Vehicle	*				*					*
V. Furniture & Fixtures	57,118,891.00	1,959,506.00	16,165,496.33	42,912,900.67	34,377,693.48	-5,365,955.76		29,011,737.72	13,901,161.95	22,741,197.52
VI. Electrical Installation		5,297,588,23		5,297,588,23		3,672,869.87		3,672,869.87	1,624,718.36	
VII. Computer / Peripherals	12,334,782.00	2,613,155.00	102,742.50	14,845,194.50	8,530,512.56	2,595,038.27	91,422.91	11,034,127.92	3,811,066.58	3,804,269.44
VIII. Office Equipment	10,957,924.00	11,857,017.10	103,600.00	22,711,341.10	5,056,979.38	8,457,291.20	42,159.30	13,472,111.28	9,239,230.82	5,900,944.62
IX. Library books	3,848,147.60	73,289.05	571,184.00	3,350,252.65	1,894,902.34	70,332.77	49,913.31	1,915,321.80	1,434,930.85	1,953,245.26
X. Tube Wells & Water Supply										
XI. Other Fixed Assets	2,330,000.00			2,330,000.00	3,830.14	465,233.97		469,064.11	1,860,935.89	2,326,169.86
A. Total of Current Year	406,503,301,60	21,800,555.38	16,943,022.83	411,360,834.15	49,863,917.91	9,894,810,32	183,495,52	59,575,232.71	351,785,601.44	356,639,383,69
Previous Year				٠				•		•
XII. Capital Work in Progress				٠	٠					0.5
	63					i.	,	,		
B. Net Work in Progress									*	
TOTAL (A+B)	406.503.301.60	21,800,555,38	16,943,022.83	411,360,834.15	49,863,917.91	9,894,810.32	183,495.52	59,575,232.71	351,785,601,44	356,639,383.69

Note.- Previous year figure under different head of Fixed Assets has been Re-grouped/Re-classified.











SCHEDULE 8- INVESTMENTS

Particulars	Current Year	Previous Year
In Central Government Securities	- 1	-
2. In State Government Securities	-	-
3. Other Approved Securities		
4. Shares	- 1	
5. Debentures & Bonds	-	
6. Others (to be Specified) Long Term	-	
DMI Corpus Fund Investment	1,129,290,414.00	1,050,454,255.00
DMI Scholar Support Fund Investment	128,610,036.00	19,500,000.00
DMI Asset Creation Fund Investment	207,249,006.00	201,586,302.00
DMI Salary Fund Investment	- 1	15,000,000.00
DMI General Fund Investment	217,855,825.00	237,716,337.00
	1,683,005,281.00	1,524,256,894.00

INVESTMENTS OTHERS

Particulars	Current Year	Previous Year
In Central Government Securities	- 1	
2. In State Government Securities		
Other Approved Securities		-
4. Shares	- 1	-
Debentures & Bonds		-
6. Others (to be Specified)		-
Short Term	- 1	
DMI Corpus Fund Investment		9,538,779.00
DMI Scholar Support Fund Investment		85,849,011.00
DMI Asset Creation Fund Investment	-	-
DMI Salary Fund Investment	-	10,000,000.00
DMI General Fund Investment	9,166,986.00	20,000,000.00
	9,166,986.00	125,387,790.00









Particulars	Current Year	Previous Year
1. Stock:		
a) Stores and Spares		*
b) Loose Tools		*
c) Publications		
c) Library Books	- 1	-
2. Sundry Debtors:		
a) Debts Outstanding more than- Six months b) Others		
Cash Balances in Hand (Including Cheques / Drafts and Imprest).	4,336.00	22,618.00
Big Bazaar wallet and other	4,137.76	6,951.75
Bank Balance (to be further classified as pertaining to carmarked fund or otherwise)		
a) With Scheduled Banks:		-
In Current Accounts		
In Term Deposit Accounts		-
In Savings Accounts		2
Canara Bank-8531101013041	6,539,958.91	582,758.73
IDBI Bank - 1125104000076164	303,891.90	746,527.10
Yes Bank - 025394600000247	31,894.76	787,746.54
Union Bank of India	12,197.00	
Corporation Bank SB A/c-520141001685153	16,085.00	
a) With Non-Scheduled Banks:		7.0
In Current Accounts		-
In Term Deposit Accounts		-
In Savings Accounts	1	2
5. Post Office- Savings Accounts		-
TOTAL	6,912,501.33	2,146,602.12









Schedule 10: LOANS, ADVANCES & DEPOSITS

Particulars	Current Year	Previous Year
Advances to Employees: (Non-interest bearing)		
a) Salary	46.73	-
b) Festival		-
e) LTC	1	-
d) Medical Advance		60,854.00
e) Others - Programme Advance	43,874.00	89,064.88
, , , , , , , , , , , , , , , , , , , ,		-
2. Long Term Advance to Employees:(Interest Bearing)	1	
a) Vehicle Loan	1	
b) Home Loan		
b) Others (to be Specified)		
3. Advance and Other Amounts recoverable in cash or in Kind or		
for Value to be Received:		-
		-
a) On Capital Account		
b) to Suppliers	1	40.000.00
C L Media Private Limited	407.022.00	40,000.00
Finesse Enterprises Private Limited	497,023.00	497,023.00
Use Fabricator Private Limited	600,000.00	600,000.00
Amazon.in	1,488.00	100000000
Risha Singh		208,333.00
Ujiyar Hospitality and Restaurant	0.0000000000000000000000000000000000000	250,000.00
Ocean Vision Advertising and Event	17,279.00	
Azad Jeevika Mahila Sankul Sangh (Didi Ki Rasoi)	494,500.00	
Pratham Education -Bhitiharwa Advance		
c) Others (to be Specified)		-
4. Prepaid Expenses:		£
a) Insurance.		
b) Other Expenses.		
5. Deposits		
a) Telephone	8,800.00	8,800.00
b) Lease Rent	2,806,940.00	3,430,940.00
c) Electricity	452,500.00	452,500.00
d) AICTE, if Applicable	-	
e) MCI, if Applicale		
f) Others (to be Specified)		
Security Deposit with BRBNNL	20,000.00	10,000.00
Security Deposit with Harendra Thakur - Milk Supplier	5,000.00	5,000.00
6. Income Accrued:	-,	-
a) On Investments from Earmarked / Endowment Funds	61,893,996.32	56,930,248.85
b) On Investments - Others	01,000,000	-
c) On Loans & Advances		
d) Others (Includes Income due unrealized)		
7. Other Receivable:		
a) Debit Balances in Sponsored Projects	25 440 00	35,449.00
i) Debit Balances in Sponsored Projects- DAY NRLM	35,449.00	
ii) Debit Balances in Sponsored Projects- UNICEF	404,103.70	513,812.00
b) Debit Balance in Fellowships & Scholarship- COMFED	13,903,000.00	15,084,000.00
c) Grants Recoverable- General Administrative Deptt		226,560.00
d) Other Receivables		
i)TDS/GST Receivable	11,921,783.60	11,008,922.70
ii) Receivable from Education Deptt	3,484,935.68	V 2 4 1 - W 3 - W
8. Hostel Fee Receivable	37,000.00	401,100.00
9. Hostel Advance		
10. Fee and charges receivable from PDM participants		
TOTAL	96,627,719.03	89,852,607.43

(10) Secretary 25 8 D.M.I. Society PATNA





Particulars	Current Year	Previo	ous Year
FEE FROM STUDENTS			
Academic			
1. Term Fee	30,335,700.00		23,621,000.00
2. Admission Fee			
3. Enrolment Fee			
4. Library Admission Fee			
5. Laboratory Fee			
6. Art & Craft Fee			
7. Registration Fee	2 0		
7. Syllabus fee			
8. Application fees from Admission	44,253.80		32,857.50
Total (A)	30,379,953.80		23,653,857.50
Examinations			
Addmission Test Fee			
2. Annual Examinations Fee			
Marks Sheet, Certificate Fee.			
Total (B)		*	
Other Fees			
Identity Card Fee			
2. Fine / Miscellaneous Fee	25,500.00		
3. Medical Fee			
4. Transportation Fee			
5. Hostel Maintenance	1,557,000.00		1,179,250.00
Total (C)	1,582,500.00		1,179,250.00
Other Fees			
Sale of Syllabus and Question Paper, etc.			
2. Sale of Prospectus including Admission forms			
Admission application fees			
Total (D)			
TOTAL (A+B+C+D)	31,962,453,80		24,833,107.50

Schedule: 12	GRANTS & DONATIONS (Irrevocable Grants & Subsidies Received)

Particulars		Current Year	Previou	Previous Year	
Central Government			-		
2. State Governments - Rural Development Deptt, GoB		-			
Salary Fund		5 5-2			
Grant Received During the year					
Add: Tfr from Salary fund to the extent of Expenditure	50,735,665.61	50,735,665.61	37,658,986.78	37,658,986.78	
Balance Transferred to Balance Sheet - Salary Fund		-			
General Fund		-			
Grant Received During the year					
Less: Tfr from General fund to the extent of Expenditure	-3,629,295.12	-3,629,295.12	8,203,761.56	8,203,761.56	
Balance Transferred to Balance Sheet - General Fund		-			
Government Agencies		-	-		
4. Institutions / Welfare Bodies					
5. International Orgnisations		-			
6. Others (Specify)					
COMFED					
Grant Received/Receivable During the year	9,895,000.00	-	15,084,000.00		
Less : Tfr to I & E Account to the extent of Expenditure	9,895,000.00	9,895,000.00	12,479,000.00	12,479,000.00	
Balance Transferred to Balance Sheet - Scholar Support Fund	-	- 1			
TOTAL		57,001,370.49		58,341,748.34	

Secretary % 8 D.M.I. Society PATNA

(11)





Schedule: 13	INCOME FROM INVESTMENTS			
	Particulars		Current Year	Previous Year
Investment from E	Earmarked / Endowment Fund			
1) Interest Receive	ed			
a) Interest on Gene	eral Fund Investment		14,658,645.98	2,925,001.81
2) Income Accrue	d			
Accrued Interest o	n General Fund Investment	2,285,345.44	20 6- A2 NASA CONTAC	
		-	2,285,345.44	9,908,350.11
	TOTAL		16,943,991.42	12,833,351.92
	Transfered to Formarked / Endowment	Fund	16 943 991 42	12 833 351 92

Particulars	Current Period	Previous Year
A. Income from Land & Building		Walling College College
1) Hostel Room Rent	*	
2) Licence Fee		
3) Hire Charges of Auditorium / Play Ground / Convention Centre etc.		
4) Electricity & Water Charges		
Total A		
B. Sale of Institute's Publications	4:	
Total B		
C. Income from Holding events		
Gross Receipts from Annual Function / Sports Carnival		
Less: Direct Expenditure incurred on the Annual Function / Sports Carnival		
2. George Bassints from Estas		
2. Gross Receipts from Fetes.		
Less: Direct Expenditure on Fetes	1	
3. Gross Receipts from Educational Tours.		
Less: Direct Expenditure Incurred on Tours.		
4. Gross Receipts from Others (Specify).		
CARE Centre	2,403,603.70	3,042,245.00
CARE Centre -UNICEF CARE Centre -BRLPS	1,034,278.00	240,000.00
CARE Centre -NIRD/NRLM	1,034,278.00	49,500.00
CARE Centre -NIRD/NRLM- MGNREGA		673,942.00
CARE Centre -AKRSP	150,000.00	354,237.00
CARE Centre -MGNREGA	150,000.00	748,750.00
CARE Centre -MANAGE		28,679.00
CARE Centre - SOCIAL WELFARE DEPARTMENT		133,850.00
CARE Centre - MANGE (AC &ABC)	83,671.00	291,600.00
CARE Centre - INDUSTRY DEPARTMENT	63,071.00	5.325.000.00
CARE Centre - BHITHIHARWA PROJECT	4,110,782.68	8,206,586.00
CARE Centre - UEL PARTICIPANTS	22,507.00	156,870.28
CARE Centre - GREAT LAKE	54,000.00	180,000.00
CARE Centre - IMPULSE EVENT TRADE FAIR PVT LTD	34,000.00	42,373.00
CARE Centre - IFS	675,000.00	42,373.00
CARE Centre - IFPRI	358,797.00	
CARE Centre - OXFAM	125,000.00	
CARE Centre - Income from BRDS Training	3,428,233.00	
CARE Centre - Income from BDOs Training	500,000.00	
CARE Centre - Income from BAMETI	1,411,526.00	
CARE Centre - Income from Madhyan Bhojan Yojna (BRMBYS)	984,110.00	
CARE Centre - Income from General Administrative Deptt	(34,560.00)	226,560.00
Total C	15,306,948.38	19,700,192.28
D. Interest on Term Deposits:		
a) With Scheduled Banks		-
b) With Non Scheduled Banks		-
c) With Institutions	27.660.00	75 500 0
d) Others - Interest on Security Deposit with SBPDCL	27,650.00	26,600.0
Total D	27,650.00	26,600.0

Secretary 25 02 D.M.I. Society PATNA



E. Interest on Savings Accounts:		
a) With Scheduled Banks	182,079.00	1,024,310.50
b) With Non Scheduled Banks		
c) With Institutions		
d) Others- Interest on Income Tax Refund	127,006.90	87,679.00
Total E	309,085.90	1,111,989.50
F. Interest on Loans:		
a) Employee / Staffs		
b) Others		
Total F	-	
G. Interest on Debtors and Other Receivables		
Total G	-	
H. Others:		
a) Income From Consultancy		
b) RTI Fee		
c) Income from Royalty	-	
d) Sale of Application Forms (Recruitments)		
e) Miscellaneous, Sale of Tender Form, waste paper, etc		
f) Profit on Sale / Disposal of Assets.		56,527.37
g) UNICEF Co-Sponsorship for Symposium	300,000.00	
h)Other Income	63,607.18	84,159.20
Total H	363,607.18	140,686.57
TOTAL (A + B + C + D + E + F + G + H)	16,007,291.46	20,979,468.35







Schedule: 15	STAFF PAYMENTS	AND BENEFITS
Schedule, 15	SIMPLIMITATION	WIAD DELIELITS

Particulars		Current Year	Previous Year
Salary & Wages			-
a) Basic	27,628,899.00		20,611,583.00
b) Consolidated Pay	108,676.00	-	336,150.00
c)Conveyance allowance	605,630.00	1:	560,482.00
d) DA	4,086,548.00		1,946,049.00
e) Deduction against absentee			
f) EPF (Employer Contribution)	3,646,645.00		2,551,091.96
g) Grade Pay	20 00		
h) HRA	4,115,829.00		3,218,196.00
i)SAS (8.33% - Employer Cost)	2,202,243.00		1,722,603.00
j) Deduction Resident Maint/Elec Chgs	(2,362,569.00)		(1,758,489.00
k) EL Encashment	287,451.00		76,910.00
l) EL Encashment(Vacation for faculty)			139,073.00
j)ML	19,201.00		233,418.00
k)Faculty Development	57,079.00	40,395,632.00	88,078.00
2. Allowance & Bonus (Training Allowance	2)	173,160.00	360,900.00
3. Contribution to Provident Fund			
4. Contribution to ESI			
5. Contribution to Other Fund for Employee	Welfare		
Leave Salary Contribution	123,321.00		100,194.00
Pension Contribution	502,080.00	625,401.00	376,909.00
6. Staff Welfare Expenses	-		
7. Retirement & Terminal Benefits			
8. LTC Facility	1	27,620.00	58,151.00
9. Medical Facilities		710,916.00	566,868.00
10. Childern Education Allowance			
11. Honorarium (Visiting Facultys/Consulta	ints)	2,507,589.00	2,658,935.00
12. TA / DA Expenses			
13. Others (Specify			
(a) EPF Admin Charges		173,592.00	130,152.00
(b) Facility for faculty residence			
(c) Outsource Staffs		6,016,701.00	3,572,588.00
(d) Capacity Building & Training			
(e) Self Learning/ Development Expense		58,525.61	45,558.82
(f) CUG to Faculty/Staffs		46,529.00	63,586.00
TOTAL		50,735,665.61	37,658,986.78

(14)









Schedule: 16	ACADEMIC EXPENSES

Particulars	Current Year	Previous Year
1. Laboratory Expenses		
2. Field Work / Participation	1	
3. Seminar / Workshop	1	21,500.00
Symposium	1,280,719.00	1,633,120.00
4. Travelling & Hospitality of Guest Faculty	603,827.00	609,863.38
5. Examination		
6. Staff Welfare Expenses	1	
7. Admission Expenses		
PDM Admission	4,174,957.60	5,513,164.00
PDM Advertisement & Promotion	40,473.00	5,700.00
PDM Placement	709,344.98	636,864.50
8. Convocation Expenses	812,854.00	1,492,061.10
9. Publications		
10. Stipend / means-cum-merit scholarship	9,895,000.00	12,479,000.00
11. Subscription Expenses	16. 6	
Database, Periodicals, Journals & Subscription	284,278.51	532,490.00
12. Others (Specify		
Student Medical Insurance/Expense	252,709.00	189,396.00
Management Internship	269,632.65	
Development Immersion	256,948.00	
Experimental Learning	591,482.00	303,365.00
Learning Resources	2,630,308.60	2,266,177.00
Misc Academic Expenses	269,290.00	283,409.00
TOTAL	22,071,824.34	25,966,109.98

Schedule: 17 ADMINISTRATIVE AND GENERAL EXPENSES

Particulars		Current Year	Previous Year
Electricity and Power		2,115,479.00	2,162,441.00
2. Water Charges			
3. Insurance		22,000.00	43,219.00
4. Rent, Rates and Taxes			
Rent		19,386,735.00	20,621,554.00
Lease Rent		22,900.00	15,000.00
5. Postage and Telegram		16,744.40	30,406.00
6. Telephone and Internet Charges		1,023,779.00	857,083.00
7. Printing & Stationery		432,435.00	359,896.00
8. Travelling, Conveyance & Hospitality	Expenses	122,895.00	177,729.00
9. Expenses on seminar / workshops			
Workshop-TNA- LSBA		12,768.80	22,750.00
Workshop-BRLPS		35,777.00	65,605.00
Workshop- Clear Initative		15,202.00	
10. Auditors Remuneration			
Internal Audit	211,840.00		211,840.00
Statutory Audit	64,900.00	276,740.00	64,900.00
11. Professional Charge		144,000.00	387,580.00
12. Advertisement & Publicity		102,149.00	664,191.00
Magazines & Journals			
14. Others (Specify			
DMI Family Retreat Expenses		619,092.00	
Recruitment		153,112.00	1,245,597.50
Guest House/Canteen Exp		195,871.93	228,632.14
Faculty Quarter Exp		22,594.00	18,556.00
Board Meeting Expenses		117,408.00	171,929.30
Society Meeting Expensess		78,946.00	
Office Expense		OHAT 684,075.84	623,124.25
TOTAL		25,450,703,97	27,972,033.19

Secretary 15 A PATNA

Manager (F & A)

Development Management Institute

PATNA





Schedule: 18 TRANSPORTATION EXPENSES		
Particulars	Current Year	Previous Year
Vehicles (Owned by Educational Institution)	-	
a. Running Expenses		
b. Repair and Maintenance		
c. Insurance Expenses		7.5
Vehicles taken on Rent / lease		
a. Vehicle Hiring Charges	1,907,172.00	2,003,239.00
TOTAL	1,907,172.00	2,003,239.00

Schedule: 19 REPAIR AND MAINTENANCE

Particulars	Current Year	Previous Year
Building & Site Development	184,176.00	1,093,351.00
2. Furniture and Fixtures		
3. Plant and Machinery		
4. Office Equipments	16,395.00	
Cleaning Material & Services		
6. Others (Specify)		
Spares & AMC	418,398.70	280,939.00
Electrical Equipement	29,328.00	40,494.00
Generator Expenses	73,220.90	62,425.00
Website Maintenance/IT Expenses	240,252.19	154,853.20
TOTAL	961,770.79	1,632,062.20

Schedule: 20 FINANCE COSTS

Particulars	Current Year	Previous Year
1. Interests on Fixed Loans		
2. Interests on Other Loans		
3. Bank Charges		
4. Others (Specify)		
TOTAL	-	

Schedule: 21 OTHER EXPENSES

Particulars	Current Year	Previous Year
1. Provisions for Bad and Doubtful Debts / Advances	- 1	
2. Irrecoverable Balance Written Off		
3. Others (Specify)		
Bank Charges	200.90	112.70
Hostel Expenses	460,258.00	224,718.48
CARE Centres		
CARE Centres-MGNREGA	753,421.00	
CARE Centre-NIRD/NRLM	55.00	299,330.00
CARE Centres- AKRSP	8,949.00	10,040.00
CARE Centres-Social Welfare Deptt	17,140.00	163,974.00
CARE Centres-Industries Department		2,363,057.00
CARE Centres- UEL PARTICIPANT	26,890.00	42,152.00
CARE Centres- AMRAKH & RUKHAI	809,033.00	472,741.00
CARE Centres AC & ABC		235,622.00
CARE Centres Bhithiharwa	3,484,935.68	5,256,278.00
CARE Centres-GAD Expemses	2000 CO	83,870.00
CARE Centre- IFS	653,694.00	
CARE Centres-IFPRI	220,866.50	
CARE Centres-UD & HD	5,439.00	
CARE Centres-OXFAM	61,990.00	
CARE Centres-BRLPS	85,433.00	
CARE Centres-BDOs	454,639.00	
CARE Centres-BRDS	1,685,274.00	
CARE Centres-MID-DAY MEAL	519,097.06	
CARE Centres-UNICEF (WASH & LSBA)	1,645,845,00	1,000,445.00
TOTAL	10,893,160,14	10,152,340.18

Secretary 25 03 D.M.I. Society PATNA

Manager (F & A)

Development Management Institute

PATNA



DEPRECIATION SCHEDULE

ASSET CATEOGORY - LAND AT BIHTA

Name of item	Date of Purchase	Reporting Date (Opening)	Reporting Date (Closing)	Difference	Gross Value Dec	Deductions during the Year	Depreciation Rate	Depreciation Amount	Net Value (as on 31.03.2020)
Bihta - Land Cost	05-05-17	01-04-19	31-03-20	366	304,966,129.00		%0		304,966,129.00
Bihta - Land Demarcation Fee	05-05-17	01-04-19	31-03-20	366	1,000.00		%0		1,000.00
Bihta - Land Maintenance Charge	05-05-17	01-04-19	31-03-20	366	14,946,428.00		%0		14,946,428.00
	GRAND TOTAL	7			319,913,557.00				319,913,557.00

Manager (F & A)

Development Management Institute PATNA

%0

36,536.00

366

01-04-19

lap (Total A) 19-09-18

hta Campus-Advertisment

lap (Total B)

36,536.00

(17)









Memory Model of the property 10-04-19 11-03-20 966 10-04-19 11-03-20 966 13-19-18 25-19-18	Name of item	Date of Purchase	Reporting Date (Opening)	Reporting Date (Closing)	Difference	Gross Value (as on 01.04.2019)/Addition during the year	Deductions during the Year	Depreciation Rate	Depreciation Amount	Net Value (as on 31.03.2020)
19.07-14 0.104-19 31.03-20 366 32.29-84 25% 25.39-8 0.105-14 0.044-19 31.03-20 366 32.29-84 25% 25.39-8 0.105-14 0.044-19 31.03-20 366 32.47-18 25% 32.78-1 135.55-14 0.044-19 31.03-20 366 32.47-18 25% 32.57-14 0.044-19 31.03-20 366 32.47-18 25% 32.57-14 0.044-19 31.03-20 366 32.47-18 25% 32.57-14 0.044-19 31.03-20 366 32.47-18 25% 32.57-14 0.044-19 31.03-20 366 32.57-14 0.044-19 31.03-20 366 32.57-14 0.044-19 31.03-20 366 32.57-14 0.044-19 31.03-20 366 32.57-14 0.044-19 31.03-20 366 32.57-14 0.044-19 31.03-20 366 32.57-14 0.044-19 31.03-20 366 32.57-14 0.044-19 31.03-20 366 32.57-14 0.044-19 31.03-20 366 32.57-14 0.044-19 31.03-20 366 32.57-14 0.044-19 31.03-20 366 32.27-19 32.57-14 32.5	Mattress	23-07-14	01-04-19	31-03-20	366	9,064.51		25%	2,266.13	6,798.38
Order	Cot	31-07-14	01-04-19	31-03-20	366	21,239.84		25%	5,309.96	15,929.88
COLOLIS COloris Colo	Table	03-09-14	01-04-19	31-03-20	366	24,401.48		25%	6,100.37	18,301.11
13-11-14 01-04-19 31-02-20 366 34,729 25% 1855.69	Furniture & Fixtures	07-10-14	01-04-19	31-03-20	366	131,751.51		25%	32,937.88	98,813.64
13-11-14 01-04-19 31-02-20 366 34,37.99 25% 1591.49 1991.49 1902.20 366 38,883.30 25% 129% 1991.49 1902.20 366 1893.30 25% 25% 1991.49 1902.20 366 1992.30 366 1993.30 25% 1991.49 1902.20 366 1992.30 25% 25% 1902.20 1902.40 31-02-20 366 1993.30 25%	Bed	03-11-14	01-04-19	31-03-20	366	7,422.78		25%	1,855.69	5,567.08
Coloris Colo	Mattress	13-11-14	01-04-19	31-03-20	366	3,437.99		25%	859.50	2,578.49
CO.0015 CO.0019 S104220 S66 S88828 S284 C2540 C2540 C20201 C2020	Wooden Rack, Almirah	22-11-14	01-04-19	31-03-20	366	7,965.83		25%	1,991.46	5,974.37
C102-15 C104-19 S103-20 S66 14,899 22% 11,871-9 11,871-9 11,920 S66 12,822 12,823 S103-20 S66 12,822 S2% S103-20 S66 S103-20 S2%	Bed , Table	03-01-15	01-04-19	31-03-20	366	88,888,28		25%	22,222.07	66,666.21
10,015 0.04-19 310,3-20 366 0.129737 22% 34,59-34 16,353.84	Mattress	02-02-15	01-04-19	31-03-20	366	46,549.97		25%	11,637,49	34,912.48
10,01-15 0.104-19 31-03-20 366 1-299-886-40 229% 156,515 156	Book Case, Storwel	21-03-15	01-04-19	31-03-20	366	137,077.37		25%	34,269.34	102,808.03
10,0115 0.104-19 11,012-20 366 1.299,864-40 255% 325% 324,966 325% 325% 325,966 325% 325,966 325% 325,966 325% 325,966 325% 325,966 325% 325,966 325% 325,966	sofa , Lounge Chair, Jenifer Chair	31-03-15	01-04-19	31-03-20	366	67,342.32		25%	16,835.58	50,506.74
Re Furnities (77) 10.44 (10.41) 310,220 366 1.873 39 25% 184,194 13 re & Furnities 2703-15 (10.41) 310,220 366 1.87561 25% 88727 ne bit 2204-15 (10.41) 310,220 366 4830085 25% 88727 nest 1 260-15 (10.41) 310,220 366 4830085 25% 88727 nest 1 260-15 (10.41) 310,220 366 4830085 25% 138,271 nest 1 260-15 (10.41) 310,220 366 18,871 25% 138,271 nest 1 260-15 (10.41) 310,220 366 18,871 25% 11,382 nest 1 260-15 (10.41) 310,220 366 18,871 25% 18,871 nest 1 260-15 (10.41) 310,220 366 18,871 25% 18,871 nest 1 260-15 (10.41) 310,220 366 18,871 <td>Furniture & Fixtures</td> <td>31-03-15</td> <td>01-04-19</td> <td>31-03-20</td> <td>366</td> <td>1,299,986.40</td> <td></td> <td>25%</td> <td>324,996.60</td> <td>974,989.80</td>	Furniture & Fixtures	31-03-15	01-04-19	31-03-20	366	1,299,986.40		25%	324,996.60	974,989.80
14-05-10 14-05-10	Coffer	07-10-14	01-04-19	31-03-20	366	1,893.39		25%	473.35	1,420.04
the Centre Cent	Furniture & Furnitures	27-03-15	01-04-19	31-03-20	366	616,776.59		25%	154,194.15	462,582.44
According that According to Accode to According to Accor	Furniture & Furnitures	27-03-15	01-04-19	31-12-19	275	471,355.61		25%	88,782.73	382,572.88
According Acco	Almirah	26-05-15	01-04-19	31-03-20	366	200,874.96		25%	50,218.74	150,656.22
Additionaries 14-65-15 01-04-19 31-03-20 3-66 16-587-16 25% 13-99-27 14-99-18 14-95-18 1	Almirah	28-07-15	01-04-19	31-03-20	366	48,500.85		25%	12,125.21	36,375.64
Matteres 266515 0104-19 31-03-20 366 166,88766 25% 41,5869 11,111111111111111111111111111111111	Bed/Mattress	14-05-15	01-04-19	31-03-20	366	55,237.09		25%	13,809.27	41,427.82
Additives	Bed/Mattress	26-05-15	01-04-19	31-03-20	366	166,387.66		25%	41,596.91	124,790.74
Additive Co.	Bed/Mattress	02-07-15	01-04-19	31-03-20	366	30,727.12		25%	7,681.78	23,045.34
1909-15 1909	Bed/Mattress	02-07-15	01-04-19	31-03-20	366	34,697.91		25%	8,674.48	26,023.43
19-09-15 19-04-19 31-03-20 3-66 12,278 7-25% 3,5056-69 Matthews	Bed/Mattress	02-07-15	01-04-19	31-03-20	366	62,676.31		25%	15,669.08	47,007.23
Activities Co.11-15 O1-04-19 31-03-20 3-66 14.830.87 25% 3.707.72 Activities O1-04-19 31-03-20 3-66 14.830.87 25% 3.056.69 Activities O1-04-19 31-03-20 3-66 4.202.98 2.5% 10.560.73 Activities O1-04-19 31-03-20 3-66 4.202.98 2.5% 10.560.73 Activities O1-04-19 31-03-20 3-66 6.50970 2.5% 16.274.25 Activities O1-04-19 31-03-20 3-66 6.50970 2.5% 14.4991.5 Activities O1-04-19 31-03-20 3-66 6.50970 2.5% 2.5% 2.464.39 Activities O1-04-19 31-03-20 3-66 6.50970 2.5% 2.5% 2.464.39 Activities O1-04-19 31-03-20 3-66 3.6%	Bed/Mattress	19-09-15	01-04-19	31-03-20	366	20,185.82		25%	5,046.45	15,139.36
Address 13-03-16 01-04-19 31-03-20 3-66 12-7877 2-5% 3-66-69 1-60-718 3-66-69 3-66-6	Bed/Mattress	02-11-15	01-04-19	31-03-20	366	14,830.87		25%	3,707.72	11,123.15
Hercitic	Bed/Mattress	23-02-16	01-04-19	31-03-20	366	12,278.77		25%	3,069.69	9,209.07
12-06-15 12-06-15 10-04-19 31-13-10 275 3,444 61 25% 15,443.4 12-06-15 10-04-19 31-13-10 275 3,444 61 25% 16,274.25 16,774.25 16	Bed/Mattress	14-03-16	01-04-19	31-03-20	366	4,202.98		25%	1,050.75	3,152.24
## Chair	Kitchen Crockery	12-06-15	01-04-19	31-03-20	366	61,773.35		25%	15,443.34	46,330.01
& Chair PATNA 16.04-19 31-03-20 366 65.09701 25% 16,274.25 & Chair All Colors 01-04-19 31-03-20 366 65.09701 25% 16,49915 & Chair All Colors 01-04-19 31-03-20 366 9.888.36 25% 2,464.59 & Chair Act Chair All Colors 01-04-19 31-03-20 366 9.888.36 25% 2,464.59 & Chair Act Chair	Kitchen Crockery	12-06-15	01-04-19	31-12-19	275	3,444.61		25%	648.81	2,795.80
& Chair Agrange FATNA 10-04-19 31-03-20 366 57,996-59 25% 14,499-15 & Chair Agrange (F. A.) 14-05-15 10-04-19 31-03-20 366 9,888-36 25% 2,482-39 & Chair Agrange (F. A.) 14-05-15 10-04-19 31-03-20 366 9,888-36 25% 2,483-31 & Chair Ac Chair PATNA 10-04-19 31-03-20 366 23,324-4 25% 7,531-11 & Chair PATNA 10-04-19 31-03-20 366 23,324-4 25% 7,631-11 & Chair PATNA 10-04-19 31-03-20 366 2,840-0 25% 7,631-11 & Chair Q2-07-15 01-04-19 31-03-20 366 2,840-0 25% 19,038-0 & Chair Q2-07-15 01-04-19 31-03-20 366 2,840-0 25% 9,635-02 & Chair Q2-07-15 01-04-19 31-03-20 366 2,840-0 25%	Sofa (,)	30-05-15	01-04-19	31-03-20	366	65,097.01		25%	16,274.25	48,822.76
& Chair Agnagement Inches 31-03-20 366 11,303.71 25% 2,855.93 & Chair Agnagement Inches 31-03-20 366 4,883.36 25% 2,464.59 & Chair Agnagement Inches 31-03-20 366 4,883.36 25% 1,233.25 & Chair PATA 14-05-15 01-04-19 31-03-20 366 213,724.62 25% 35,431.16 & Chair Acthair Decis 01-04-19 31-03-20 366 2,876.12 25% 7,531.11 & Chair Acthair Decis 01-04-19 31-03-20 366 36,244 25% 7,531.11 & Chair Acthair Decis 01-04-19 31-03-20 366 38,540.09 25% 9,655.02 & Chair 28-07-15 01-04-19 31-03-20 366 22,617.96 25% 15,630.02 & Chair 28-08-11 01-04-19 31-03-20 366 26,0381.12 25% 16,630.02	Sofa	20-06-15	01-04-19	31-03-20	366	57,996.59		25%	14,499.15	43,497.44
14-05-15 01-04-19 31-03-20 366 9.88.8 36 25% 2.464.59 2.464.59 14-05-15 01-04-19 31-03-20 366 2.13,724.4 2.5% 2.5% 2.3,43.16 1.223.25 1.220.51.5 1.223.25 1.220.51.5 1.223.25 1.220.51.5 1.220.52.6 30.254.4 2.5% 2.5% 2.5% 2.3,43.16 1.220.52.15 1.03-20 366 30.254.44 2.5% 7.531.11 1.05-15 1.03-20 366 7.5394.20 2.5% 19,038.55 19,038.55 19,038.55 19,038.55 19,038.55 19,038.55 19,038.55 19,038.55 10,04-19 31-03-20 366 660.081.12 2.5% 165.020.28 4.9 1.03-10 31-03-20 366 155.209.32 2.5% 185.020.28 185.020.28 1.03-10 31-03-20 366 155.209.32 2.5% 185.020.28 185.020.28 1.03-10 31-03-20 366 155.209.32 2.5% 185.020.28 6.915.40 2.5% 1.03-20 3.03-2	Sofa	02-11-15	01-04-19	31-03-20	366	11,303.71		25%	2,825.93	8,477.78
14-05-15 01-04-19 31-03-20 366 4,893.01 25% 1,223.25 1,02-05-15 01-04-19 31-03-20 366 213,724.42 25% 53,431.16 1,00-05-15 01-04-19 31-03-20 366 2,876.12 25% 7,631.11 1,00-05-15 01-04-19 31-03-20 366 2,876.12 25% 7,631.11 1,00-05-15 01-04-19 31-03-20 366 38,540.09 2,5% 1,00-05-15 1,00-04-19 31-03-20 366 660.081.2 2,5% 1,00-04-19 31-03-20 366 660.081.2 2,5% 1,00-04-19 31-03-20 366 1,55,209.32 2,5% 1,5,50-0.25 1,00-04-19 31-03-20 3,6% 1,03-20 2,5% 1,03-20 3,6% 1,03-20 2,5% 1,03-20 2,5% 1,03-20 2,5% 1,03-20 2,5% 1,03-20 2,5% 1,03-20 2,5% 1,03-20 2,5% 2,5	Managar (F.	1	01-04-19	31-03-20	366	9,858.36		25%	2,464.59	7,393.77
26-05-15 01-04-19 31-03-20 366 213,724-62 25% 53,431-16 30-05-15 01-04-19 31-03-20 366 230,524-4 25% 7,631-11 50-05-15 01-04-19 31-03-20 366 230,524-4 25% 7,631-11 02-07-15 01-04-19 31-03-20 366 76,394.20 25% 19,088.53 02-07-15 01-04-19 31-03-20 366 38,540.09 25% 9,635.02 28-07-15 01-04-19 31-03-20 366 155,201.96 25% 9,635.02 13-02-15 01-04-19 31-03-20 366 155,201.96 25% 9,635.02 13-01-15 01-04-19 31-03-20 366 155,201.96 25% 165,002.38 17-10-15 01-04-19 31-03-20 366 743,729.59 25% 165,002.28 02-11-15 01-04-19 31-03-20 366 73,800.85 25% 6,915.40 02-11-15 01-04-19 31-03-20 366	Table & Chair		01-04-19	31-03-20	366	4,893.01		25%	1,223.25	3,669.76
30.05-15 0.04-19 31.03-20 366 30,224,44 25% 7,631.11 16-06-15 0.04-19 31-03-20 366 7,836.12 25% 7,631.11 16-06-15 0.04-19 31-03-20 366 7,836.12 25% 19,038.53 10-07-15 0.10-419 31-03-20 366 38,540.09 25% 9,635.02 28-07-15 0.10-419 31-03-20 366 22,617.96 25% 9,635.02 13-01-15 0.10-419 31-03-20 366 155,200.9 25% 165,020.28 13-01-15 0.10-419 31-03-20 366 743,729.39 25% 165,020.28 17-10-15 0.10-419 31-03-20 366 743,729.39 25% 185,032.40 02-11-15 0.10-419 31-03-20 366 743,729.39 25% 6,915.40 02-11-15 0.10-419 31-03-20 366 7,361.38 25% 7,720.21	Table & ChaiDevelopment Management		01-04-19	31-03-20	366	213,724.62		25%	53,431.16	160,293.47
16-06-15	Table & Chair		01-04-19	31-03-20	366	30,524.44		25%	7,631.11	22,893.33
Control Cont		16-06-15	01-04-19	31-03-20	366	2,876.12		25%	719.03	2,157.09
Control of the cont	Table & Chair	02-07-15	01-04-19	31-03-20	366	76,394.20	8	25%	19,098.55	57,295.65
28-07-15 01-04-19 31-03-20 366 22,617-96 25% 5,654-49 16,50.001 25% 16,50.002 16,50.002 13-10-15 10-14-19 31-03-20 366 16,50.002 25% 16,50.002 14,50.002 13-10-15 10-04-19 31-03-20 366 16,50.002 25% 38,802.33 15,50.002 17-10-15 10-04-19 31-03-20 366 16,50.002 25% 38,802.33 185,932.40 5,912.40 31-03-2	Table & Chair	02-07-15	01-04-19	31-03-20	366	38,540.09		25%	9,635.02	28,905.07
26-08-15 01-04-19 31-03-20 366 660.081.12 25% 165,020.28 4 13-10-15 01-04-19 31-03-20 366 155,209.32 25% 38,802.33 1 17-10-15 01-04-19 31-03-20 366 743,729.59 25% 185,932.40 5 28-11-15 01-04-19 31-03-20 366 28,800.85 25% 6,915.40 Corrector 01-04-19 31-03-20 366 31,020.25 25% 7,755.13	Table & Chair	28-07-15	01-04-19	31-03-20	366	22,617.96		25%	5,654.49	16,963.47
13-10-15 10-10-19 31-03-20 366 155,209.32 25% 38,802.33 11 17-10-15 10-10-19 31-03-20 366 155,209.32 25% 38,802.33 11 17-10-15 10-10-19 31-03-20 31	Table & Chair	26-08-15	01-04-19	31-03-20	366	660,081.12		25%	165,020.28	495,060.84
17-10-15	Table & Chair	13-10-15	01-04-19	31-03-20	366	155,209.32		25%	38,802.33	116,406.99
28-11-15 01-04-19 31-03-26 27,661.58 25% 6,915.40 28-11-15 01-04-19 31-04-26 36 31,020.52 28,800.85 25% 7,720.21 Control of the control of t	Table & Chair	17-10-15	01-04-19	31-03-20	999	743,729.59		25%	185,932.40	557,797.19
28-11-15 01-04-19 31-04-26 36-4 28,800.85 25% 7,200.21 Coerciforti 7, 2, 3	Table & Chair	02-11-15	01-04-19	31-03-200-NA	9989	27,661.58		25%	6,915.40	20,746.19
Socretary 2 28% 7,755.13		28-11-15	01-04-19	31-08-20-1	366	28,800.85		25%	7,200.21	21,600.64
108 14 PAIN		23-02-16	01-04-19			31,020.52		25%	7,755.13	23,265.39
	Socretar			u *	line of					



ASSET CATEOGORY - FURNITURE & FIXTURES

1,283,281.03	399,256.24		1,682,537.27				TOTAL (B)	
30,006.30	48,437.24	25%	30,909.80	366	31-03-20	01-04-19	31-03-18	Koom Heater Fire Extinguishers
132,834.19	30,826.50	25%	163,660.68	275	31-12-19	01-04-19	12-03-18	Gyser/Fan/Iron
126,828.87	42,276.29	25%	169,105.16	366	31-03-20	01-04-19	29-12-17	Table & Chair
62,695.39	20,898.46	25%	83,593.86	366	31-03-20	01-04-19	21-12-17	Table & Chair
38,762.88	12,920.96	25%	51,683.84	366	31-03-20	01-04-19	29-12-17	Bed/Mattress
122,804.27	40,934.76	25%	163,739.02	366	31-03-20	01-04-19	21-12-17	Bed/Mattress
212,844.53	70,948.18	25%	283,792.71	366	31-03-20	01-04-19	21-12-17	Almirah
118,637.48	27,531.91	25%	146,169.39	275	31-12-19	01-04-19	26-08-17	Furniture -Use Fabricators
171,641.30	57,213.77	25%	228,855.06	366	31-03-20	01-04-19	26-08-17	Furniture -Use Fabricators
23,088.85	7,696.28	25%	30,785.14	366	31-03-20	01-04-19	12-09-17	Bed/Mattress
97,825.20	32,608.40	25%	130,433.60	366	31-03-20	01-04-19	23-08-17	Bed/Mattress
15,481,588.53	4,671,730.04		20,153,318.56				TOTAL (A)	
99,847.43	23,171.34	25%	123,018.77	275	31-12-19	01-04-19	31-03-17	Furniture -Use Fabricators
423,315.20	141,105.07	25%	564,420.27	366	31-03-20	01-04-19	31-03-17	Furniture -Use Fabricators
132,468.59	44,156.20	25%	176,624.79	366	31-03-20	01-04-19	07-03-17	Furniture -Use Fabricators
5,036.81	1,168.88	25%	6,205.69	275	31-12-19	01-04-19	13-01-17	Furniture -Use Fabricators
114,868.34	38,289.45	25%	153,157.78	366	31-03-20	01-04-19	13-01-17	Furniture -Use Fabricators
142,707.36	47,569.12	25%	190,276.48	366	31-03-20	01-04-19	16-11-16	Table & Chair
31,075.97	10,358.66	25%	41,434.63	366	31-03-20	01-04-19	16-11-16	Bed/Mattress
1,346,106.11	312,387.50	25%	1,658,493.61	275	31-12-19	01-04-19	22-08-16	Furniture -Use Fabricators
1,287,658.48	429,219.49	25%	1,716,877.97	366	31-03-20	01-04-19	22-08-16	Furniture -Use Fabricators
42,283.25	14,094.42	25%	56,377.66	366	31-03-20	01-04-19	25-07-16	Furniture -Use Fabricators
186.78	43.35	25%	230.13	275	31-12-19	01-04-19	12-07-16	UPVC Windows
63,372.08	21,124.03	25%	84,496.11	366	31-03-20	01-04-19	12-07-16	UPVC Windows
810,934.30	188,191.51	25%	999,125.81	275	31-12-19	01-04-19	19-03-16	Furniture -Use Fabricators
1,389,170.23	463,056.74	25%	1,852,226.97	366	31-03-20	01-04-19	19-03-16	Furniture -Use Fabricators
455,049.66	105,602.24	25%	560,651.90	275	31-12-19	01-04-19	26-06-15	Furniture -Use Fabricators
958,637.57	319,545.86	25%	1,278,183.43	366	31-03-20	01-04-19	26-06-15	Furniture -Use Fabricators
774,958.68	179,842.73	25%	954,801.41	275	31-12-19	01-04-19	18-08-15	Furniture -Use Fabricators
989,339.86	329,779.95	25%	1,319,119.81	366	31-03-20	01-04-19	18-08-15	Furniture -Use Fabricators
949,406.34	220,326.36	25%	1,169,732.70	275	31-12-19	01-04-19	12-05-15	Furniture -Use Fabricators
952,838.93	317,612.98	25%	1,270,451.90	366	31-03-20	01-04-19	12-05-15	Furniture -Use Fabricators
2,201.95	733.98	25%	2,935.93	366	31-03-20	01-04-19	12-03-16	Misc Puchase Prog Adv
3,537.83	1,179.28	25%	4,717.11	366	31-03-20	01-04-19	05-02-16	Budha Statue
103,842.34	34,614.11	25%	138,456.45	366	31-03-20	01-04-19	05-01-16	Visitor Chair









Gyser/Fan/Iron	20-06-18	01-04-19	31-12-19	275	23,263.39	25%	4,381.80	18,881.59
Almirah	16-07-18	01-04-19	31-03-20	366	111,205.20	25%	27,801.30	83,403.90
Bed/Mattress	16-07-18	01-04-19	31-03-20	366	30,215.84	25%	7,553.96	22,661.88
Bed/Mattress	16-07-18	01-04-19	31-03-20	366	91,275.18	25%	22,818.79	68,456.38
Table & Chair	16-07-18	01-04-19	31-03-20	366	54,438.20	25%	13,609.55	40,828.65
Table & Chair	26-07-18	01-04-19	31-03-20	366	147,192.90	25%	36,798.23	110,394.68
Table & Chair	24-09-18	01-04-19	31-03-20	366	15,483.57	25%	3,870.89	11,612.67
Table & Chair	11-01-19	01-04-19	31-03-20	366	16,902.16	25%	4,225.54	12,676.62
Table & Chair	11-01-19	01-04-19	31-03-20	366	274,511.30	25%	68,627.83	205,883.48
Bed/Mattress	16-07-18	01-04-19	31-03-20	366	21,868.07	25%	5,467.02	16,401.05
Table & Chair	16-07-18	01-04-19	31-03-20	366	9,798.84	25%	2,449.71	7,349.13
Table & Chair	26-07-18	01-04-19	31-03-20	366	26,494.36	25%	6,623.59	19,870.77
Table & Chair	24-09-18	01-04-19	31-03-20	366	2,786.62	25%	99.969	2,089.97
Table & Chair	11-01-19	01-04-19	31-03-20	366	3,041.67	25%	760.42	2,281.25
Table & Chair	11-01-19	01-04-19	31-03-20	366	76,863.16	25%	19,215.79	57,647.37
	TOTAL (C)				905,340.48		224,901.08	680,439,40
Gyser	02-08-19	01-04-19	31-12-19	152	150,000.00	25%	15,616.44	134,383.56
Mattress	29-08-19	01-04-19	31-03-20	216	72,240.00	25%	10,658.36	61,581.64
Furniture	11-02-19	01-04-19	31-03-20	265	280,766.00	25%	50,821.71	229,944.29
Table & Chair	20-08-19	01-04-19	31-03-20	225	211,382.00	25%	32,486.99	178,895.01
Table & Chair	20-08-19	01-04-19	31-03-20	225	153,074.00	25%	23,525.72	129,548.28
Almirah	07-11-19	01-04-19	31-03-20	146	488,779.00	25%	48,744.35	440,034.65
Bed/Mattress	07-11-19	01-04-19	31-03-20	146	447,458.00	25%	44,623.54	402,834.46
Table & Chair	07-11-19	01-04-19	31-03-20	146	155,807.00	25%	15,538.13	140,268.87
	THE RESIDENCE				40 200 000			
	TOTAL (D)				1,959,506.00		242,015.25	1,717,490.75
	GRAND TOTAL (A+B+C+D)	(C+D)			24,700,702.32		5,537,902.60	19,162,799.72
Less : Deduction/ Adjustemnt	Transfer to Electrical Installation				5,229,560.23		3,586,829.09	1,642,731.14
	Transfer to Office				9,613,389.39		6,658,364.18	2,955,025.21
	Transfer to Projector (Computer & Perhiperals				564,480.00		363,920.16	200,559.84
	Transfer to Office Equipement				758,066.71		294,744.93	463,321.78
	TOTAL - (E)				16,165,496.33		10,903,858.36	5,261,637.97
GRAND TOTAL (A+B+C+D-E)								13,901,161.75











44,622.65 19,596.16 12,341.04 1,477.44 87,189.18

40% 40% 40% 40% 40%

111,536.64 48,990.40 30,852.60 3,693.60 217,972.94

366 366

31-03-20 31-03-20 31-03-20

01-04-19 01-04-19 01-04-19 01-04-19

01-04-14 27-12-14 31-03-15 31-03-15 31-03-15 17-03-15 17-03-15 10-04-14 12-04-14 12-04-14 10-05-15 10-05-15 10-07-15 10-

rinter, computer accessories aptop & Projector

ftwarex- office pro plus ftware - Anti Virus

SPSS Software Printer & Scanner rinter & Scanner rinter & Toner outer & Switch

Net Value (as on 31.03.2020)

Depreciation Amount

Depreciation Rate

Deductions during the Year

Gross Value (as on 01.04.2019)/Addition during the year

Difference

Reporting Date (Closing)

Reporting Date (Opening)

Date of Purchase

Name of item

66,933.98 29,394.24 18,511.56 2,16.16 130,783.77 20,255.41 20,255.41 20,255.41 20,255.41 20,255.41 1,787.88 4,149.54 4,149.54 11,123.88 12,879.47 11,123.88 12,879.47 11,23.88 12,879.47 135,000.73 2,258.09 2,258.09 2,258.09 2,258.09 2,258.09 2,258.09 2,258.09 2,258.09 2,258.09 2,258.09

		Manager (F & A) Development Management Institute PATNA	Manage Development Ma		20	D.M.I. Society PATNA	D.M.I. Soci
		7	9)	A AND A			
		A		(20) 61 6 CE			
1,336,849.77	891,233.18		2,228,082.96				rotal - (B)
667,249.05	444,832.70	40%	1,112,081.74	366	31-03-20	01-04-19	31-03-18
566,159.14	377,439.43	40%	943,598.57	366	31-03-20	01-04-19	23-03-18
12,171.25	8,114.17	40%	20,285.42	366	31-03-20	01-04-19	31-08-17
7,968.72	5,312.48	40%	13,281.21	366	31-03-20	01-04-19	28-08-17
83,301.61	55,534.41	40%	138,836.02	366	31-03-20	01-04-19	19-05-17
703,135.20	466,093.37		1,169,228.57				TOTAL - (A)
7,502.36	5,001.57	40%	12,503.94	366	31-03-20	01-04-19	21-01-17
19,692.93	13,128.62	40%	32,821.55	366	31-03-20	01-04-19	31-03-17
2,636.74	1,757.83	40%	4,394.56	366	31-03-20	01-04-19	16-05-16
10,490.05	6,993.37	40%	17,483.41	366	31-03-20	01-04-19	22-08-16
14,070.38	9,380.25	40%	23,450.63	366	31-03-20	01-04-19	25-07-16
19,661.92	13,107.95	40%	32,769.86	366	31-03-20	01-04-19	27-07-16
70,833.50	47,222.33	40%	118,055.83	366	31-03-20	01-04-19	04-06-16
1,633.49	1.089.00	40%	2,722,49	366	31-03-20	01-04-19	30-05-16
3 387 95	2 2 5 8 6 3	40%	5 646 58	366	31-03-20	01-04-19	26-04-16
3 557 30	2 371 50	40%	5 028 00	366	31-03-20	01-04-10	20-01-16
70'44/4	3,103.00	4020	1301.70	300	31-03-70	01-04-19	14 00 14
2,258.09	1,505.40	40%	3,763.49	366	31-03-20	01-04-19	04-06-15
135,000.73	90,000.48	40%	225,001.21	366	31-03-20	01-04-19	23-09-15
1,996.34	1,330.89	40%	3,327.23	366	31-03-20	01-04-19	26-02-16
10,249.93	4,421.54	40%	14,671.47	275	31-12-19	01-04-19	13-10-15
41,261.86	27,507.91	40%	68,769.76	366	31-03-20	01-04-19	27-06-15
12,879.47	8,586.31	40%	21,465.78	366	31-03-20	01-04-19	03-02-16
11,123.88	7,415.92	40%	18,539.80	366	31-03-20	01-04-19	23-07-15
34,621.29	23,080.86	40%	57,702.15	366	31-03-20	01-04-19	04-07-15
6,455.59	4,303.73	40%	10,759.32	366	31-03-20	01-04-19	16-06-15
4,149.54	2,766.36	40%	6,915.89	366	31-03-20	01-04-19	09-05-15
1,787.88	1,191.92	40%	2,979.79	366	31-03-20	01-04-19	09-05-15
1,069.66	461.42	40%	1,531.08	275	31-12-19	01-04-19	12-04-14
6,750.36	4,500.24	40%	11,250.60	366	31-03-20	01-04-19	12-04-14
20.255.41	13 503 61	40%	33 759 02	366	31-03-20	01-04-10	17.03.15
	01.001.00	9000	100000000000000000000000000000000000000	2000	20.00.10	61-61-15	21.22.12

28-08-17 31-08-17 23-03-18 31-03-18 TOTAL - (B)

DNON COLOUR COPIER

ANON B?W Copier

ojector - K YAN

ASSET CATEOGORY - COMPUTER/PERIPHERALS



Hard Disk	11-05-18	01-04-19	31-03-20	366	7,275.34	40%	2,910.14	4,365.21
Laptop	20-06-18	01-04-19	31-03-20	366	17,308.00	40%	6,923.20	10,384.80
Laptop	11-07-18	01-04-19	31-03-20	366	42,214.68	40%	16,885.87	25,328.81
Hard Disk	06-11-18	01-04-19	31-03-20	366	4,349.52	40%	1,739.81	2,609.71
Hard Disk	30-11-18	01-04-19	31-03-20	366	7,171.24	40%	2,868.50	4,302.75
Hard Disk	14-12-18	01-04-19	31-03-20	366	4,848.16	40%	1,939.26	2,908.90
Hard Disk	20-12-18	01-04-19	31-03-20	366	4,591.20	40%	1,836.48	2,754.72
Hard Disk	20-12-18	01-04-19	31-03-20	366	3,462.28	40%	1,384.91	2,077.37
Hard Disk	20-12-18	01-04-19	31-03-20	366	4,884.32	40%	1,953.73	2,930.59
Hard Disk	01-01-19	01-04-19	31-03-20	366	7,390.33	40%	2,956.13	4,434.20
Software	07-01-19	01-04-19	31-03-20	366	31,778.08	40%	12,711.23	19,066.85
Projector	31-03-19	01-04-19	31-03-20	366	246,750.29	40%	98,700.12	148,050.18
	TOTAL - (C)				382,023.45		152,809.38	229,214.07
Hard Disk	16-05-19	01-04-19	31-03-20	321	8,298.00	40%	2,911.10	5,386.90
Hard Disk	16-05-19	01-04-19	31-03-20	321	9,400.00	40%	3,297.70	6,102.30
Laptop	10-07-19	01-04-19	31-03-20	266	65,486.00	40%	19,037.46	46,448.54
Laptop	18-09-19	01-04-19	31-03-20	196	1,231,902.00	40%	263,882.83	21.610,896
Projector	19-09-19	01-04-19	31-03-20	195	37,498.00	40%	7,991.38	29,506,62
Printer	31-07-19	01-04-19	31-03-20	245	19,500.00	40%	5,221.31	14,278.69
LISBY7 Software	31-12-19	01-01-20	31-03-20	92	491,734.00	40%	333,865.05	157,868.95
Transferred from Fixture & Furniture (Projector)	31-12-19	01-01-20	31-03-20	92	564,480.00	40%	384,085.74	180,394.26
Transferred from Fixture & Furniture (Printer & Scanner)	31-12-19	01-01-20	31-03-20	92	37,600.00	40%	26,556.93	11,043.07
Internet connection network accessories	06-01-20	06-01-20	31-03-20	98	117221	40%	11,017.49	106,203.51
Network P2P Radio Link 1 pair	28-01-20	28-01-20	31-03-20	64	30036	40%	2,100.88	27,935.12
	TOTAL - (D)				2,613,155,00		1,059,967.88	1.553,187,12
GRAND TOTAL (A+B+C+D)					6,392,489.98		2,570,103.81	3,822,386.17
Loce - Daduction/ Adjusternet					87 937 50		77.439.83	10.497.67
THE PARTY OF THE P					14.805.00		13,983.08	821.92
	TOTAL - (E)				102,742.50		91,422.91	11,319.59
GRAND TOTAL (A+B+C+D-E)								3,811,066.58
				(22)				







Name of item	Date of Purchase	Reporting Date (Opening)	Reporting Date (Closing)	Difference	Gross Value (as on 01.04.2019)/Addition during the year	Deductions during the Year	Depreciation Rate	Depreciation Amount	Net Value (as on 31,03,2020)
FAN	04-08-14	01-04-19	31-03-20	366	5,335.83		20%	1,067.17	4,268.66
FAN, Ketle	13-09-14	01-04-19	31-03-20	366	4,862.78		20%	972.56	3,890.23
FAN	15-09-14	01-04-19	31-03-20	366	1,150.96		20%	230.19	920.77
Fan, Gyser	03-11-14	01-04-19	31-03-20	366	10,563.19		20%	2,112.64	8,450.55
Printer	09-12-14	01-04-19	31-12-19	275	14,455.81		20%	2,178.27	12,277.53
Freez, LED TV, Microwave	19-01-15	01-04-19	31-03-20	366	76,213.52		20%	15,242.70	60,970.82
FA - Geyser	12-08-14	01-04-19	31-03-20	366	16,098.96		20%	3,219.79	12,879.17
FA - Geyser	10-03-15	01-04-19	31-03-20	366	32,042.74		20%	6,408.55	25,634.19
FA - LG Fridge	22-08-14	01-04-19	31-03-20	366	5,363.99		20%	1,072.80	4,291.19
FA - Water Dispenser	04-08-14	01-04-19	31-03-20	366	4,022.34		20%	804.47	3,217.87
FA - Water Dispenser	17-01-15	01-04-19	31-03-20	366	5,819.60		20%	1,163.92	4,655.68
FA - Water Dispenser	27-01-15	01-04-19	31-03-20	366	24,202.18		20%	4,840.44	19,361.74
AC & Stabilizer	11-04-15	01-04-19	31-03-20	366	210,656.72		20%	42,131.34	168,525.38
AC	27-05-15	01-04-19	31-03-20	366	59,543.50		20%	11,908.70	47,634.80
AC	27-05-15	01-04-19	31-12-19	275	28,071.51		20%	4,229.95	23,841.56
AC	27-05-15	01-04-19	31-03-20	366	84,211.52		20%	16,842.30	67,369.22
AC	15-09-15	01-04-19	31-03-20	366	17,801.61		20%	3,560.32	14,241.29
AC	17-03-16	01-04-19	31-03-20	366	33,278.74		20%	6,655.75	26,622.99
Camera	28-09-15	01-04-19	31-03-20	366	9,616.06		20%	1,923.21	7,692.85
Camera	07-12-15	01-04-19	31-03-20	366	33,077.87		20%	6,615.57	26,462.29
CCTV Camera	15-10-15	01-04-19	31-03-20	366	124,160.65		20%	24,832.13	99,328.52
Coffee m/c	29-05-15	01-04-19	31-03-20	366	31,418.69		20%	6,283.74	25,134.95
Coffee m/c	29-05-15	01-04-19	31-03-20	366	31,418.69		20%	6,283.74	25,134.95
Cooler	26-05-15	01-04-19	31-03-20	366	55,045.65		20%	11,009.13	44,036.52
Cooler	26-05-15	01-04-19	31-03-20	366	25,259.54		20%	16.150,5	20,207.63
Cooler	07-07-15	01-04-19	31-03-20	366	41,453.57		20%	8,290.71	33,162.85
Geyser	19-09-15	01-04-19	31-03-20	366	26,182.37		20%	5,236.47	20,945.89
Geyser	31-10-15	01-04-19	31-03-20	366	72,187.06		20%	14,437.41	57,749.65
Kent RO	27-05-15	01-04-19	31-03-20	366	26,029,01		20%	5,205.80	20,823.21
Kent RO	27-06-15	01-04-19	31-03-20	366	158,412.80		20%	31,682.56	126,730.24
Kent RO	27-08-15	01-04-19	31-03-20	366	18,721.53		20%	3,744.31	14,977.22
Microwave Oven	27-05-15	01-04-19	31-03-20	366	18,373.42		20%	3,674.68	14,698.74
Microwave Oven		01-04-19	31-03-20	366	4,929.68		20%	985.94	3,943.74
Refrigerator Manager (F &		01-04-19	31-03-20	366	23,987.52		20%	4,797.50	19,190.02
Television Company (1989)		01-04-19	31-03-20	366	39,979.20		20%	7,995.84	31,983.36
Television of toppline in mail agement		01-04-19	31-03-20	366	39,979.20		20%	7,995.84	31,983.36
Television PATNA		01-04-19	31-03-20	300	21,170.15		20%	4,234.03	16,936.12
	15-09-15	01-04-19	31-03-20	366	10,726.61		20%	2,145.32	8,581.29
Television	17-03-16	61-0-10	31-03-20	300	11,939.70		2078	56.786.74	9,331.76
Washing Machine	07-04-13	61-6-10	31-03-50	300	40,303.76		2000	6,001.13	10,444,01
Washing Machine	27.05-15	01.04.10	31.03.00	366	11 000 31		2006	2 261 74	24.000,61
Washing machine Genset	19-03-15	01-04-19	31-03-20	366	1 549 877 76		20%	309 975 55	1 239 902 21
REID SYSTEM	18-11-16	01-04-19	31-03-20	366	1 \$56.241 \$5		20%	311 248 31	1 244 993 24
CCTV Camera	04-10-16	01-04-19	31-03-20	366	119,570.92		20%	23,914.18	95,656.74
CCTV Camera	16-05-16	01-04-19	31-03-20	366	ATGI & 88,981.21		20%	17,796.24	71,184.97
Genset et Con	111	01-04-19	31-03-20	366	0 36,007.95		20%	7,201.59	28,806.36
Audio Visual System Organia Audio	110 K 3403-17	01-04-19	31-03-20	366			20%	1,531.32	6,125.28
Television Control		01-04-19	31-03-20	366	18,981.81		20%	2,796.36	11,185.45
D.M.I. Society	Sty TOTAL-(A)			*	-			979,125.59	3,926,988.54
DATAIA				1	1				
CALLA				(52)	1000				



ASSET CATEOGORY -Office Equipment

Name of item	Date of Purchase	Reporting Date (Opening)	Reporting Date (Closing)	Difference	Gross Value (as on 01.04.2019)/Addition during the year	Deductions during the Year	Depreciation Rate	Depreciation Amount	Net Value (as on 31.03.2020)
Genset - Remote Data Communicator	07-06-17	01-04-19	31-03-20	366	8,654.95		20%	1,730.99	6,923.96
Washing Machine	22-07-17	01-04-19	31-03-20	366	12,748.27		20%	2,549.65	10,198.62
Kent RO	22-07-17	01-04-19	31-03-20	366	9,810.66		20%	1,962.13	7,848.53
AC	22-07-17	01-04-19	31-03-20	366	143,331.95		20%	28,666.39	114,665.56
Kent RO	26-09-17	01-04-19	31-03-20	366	1,840.30		20%	368.06	1,472.24
Kent RO	12-10-17	01-04-19	31-03-20	366	12,180.69		20%	2,436.14	9,744.55
Kent RO	17-11-17	01-04-19	31-03-20	366	12,445.81		20%	2,489.16	9,956,65
AC	21-12-17	01-04-19	31-03-20	366	122,427.62		20%	24,485.52	97,942.09
Microwave Oven	21-12-17	01-04-19	31-03-20	366	9,446.58		20%	1,889.32	7,557.26
Refrigerator	21-12-17	01-04-19	31-03-20	366	11,864.90		20%	2,372.98	9,491.92
Stablizer	21-12-17	01-04-19	31-03-20	366	9,068.71		20%	1,813.74	7,254.97
Television	21-12-17	01-04-19	31-03-20	366	15,870.25		20%	3,174.05	12,696,20
Kent RO	12-03-18	01-04-19	31-03-20	366	13,292.71		20%	2,658.54	10,634.17
WIRO Winding Machione	03-01-18	01-04-19	31-03-20	366	10,888.37		20%	2,177.67	8,710.70
WIRO Winding Machione	07-02-18	01-04-19	31-03-20	366	11,107.77		20%	2,221.55	8,886.22
	TOTAL - (B)				404,979,54			80,995.91	323,983.63
			The second second						
Cooler	22-06-18	01-04-19	31-03-20	366	115,354.27		20%	23,070.85	92,283.42
Kent RO	20-06-18	01-04-19	31-03-20	366	23,598.71		20%	4,719.74	18,878.97
Washing Machine	20-06-18	01-04-19	31-03-20	366	40,608.75		20%	8,121.75	32,487.00
Sanitary Napkin Machine	29-05-18	01-04-19	31-03-20	366	54,644.67		20%	10,928.93	43,715.74
Cooler	31-07-18	01-04-19	31-03-20	366	144,554.51		20%	28,910.90	115,643.61
wire	06-07-18	01-04-19	31-03-20	366	19,562.97		20%	3,912.59	15,650.38
Kent RO	24-08-18	01-04-19	31-03-20	366	21,613.41		20%	4,322.68	17,290.73
CCTV Camera	31-03-19	01-04-19	31-03-20	366	100,740,77		20%	20,148.15	80,592.62
Cooler	22-06-18	01-04-19	31-03-20	366	46,142.55		20%	9,228.51	36,914.04
wire	06-07-18	01-04-19	31-03-20	366	3,521.25		20%	704.25	2,817.00
Kent RO	20-06-18	01-04-19	31-03-20	366	4,247.87		20%	849.57	3,398.29
Kent RO	24-08-18	01-04-19	31-03-20	366	3,890.70		20%	778.14	3,112.56
Washing Machine	20-06-18	01-04-19	31-03-20	366	11,371.53		20%	2,274.31	9,097.22
	Company of the Compan								
	TOTAL - (C)				589,851.96			117,970.39	471,881.57
				(24)					









20%

121,713.50 44.380.12 39,806.28 3897.18 17,087.57 136,207.74 136,207.74 136,207.74 19,250.05 5,671.57 10,504.93 14,312.13 46,1312.13 46,1312.34 46,1312.34 46,1312.34 46,1312.34 46,1312.34 46,1312.34 46,1312.34 46,1312.34 46,1312.34 47,875 51,478.16

01-04-19
01-04-19
01-04-19
01-04-19
01-04-19
01-04-19
01-04-19
01-04-19
01-04-19
01-04-19
01-04-19
01-04-19
01-04-19
01-04-19
01-04-19
01-04-19
01-04-19
01-04-19
01-04-19
01-04-19
01-04-19
01-04-19
01-04-19
01-04-19
01-04-19
01-04-19

30-05-19
32-06-19
22-06-19
14-05-19
14-05-19
11-05-19
11-05-19
11-05-19
11-05-19
11-05-19
11-05-19
11-05-19
11-05-19
11-05-19
11-05-19
11-05-19
11-15-19
11-15-19

48,499.00	20%	8,692.72	
4,692.00	20%	794.82	
20,750.00	20%		
158,160.00	20%	21,952.26	
37,690.00	20%		
00'000'96	20%	12,485.25	
115,200.00	20%	14,919.34	
89,856.00	20%	10,605.95	
6,348.00	20%	676.43	
12,331.00	20%	1,826.07	
16,800.00	20%	2,487.87	
47,200.00	20%	9898'9	
20,750,00	20%	2,211.07	
30,400.00	20%	4,103.17	
53,400.00	20%	7,207.54	
54,280.00	20%	5,872.92	
54,280.00	20%	5,783.93	
108,000.00	20%	10,032.79	
56,444.00	20%	4,965.84	
166,621.00	20%	8,376.57	
15,900.00	20%	1,563.93	
49,300.00	20%	4,445.08	
23,981.00	20%	2,398.10	
	20%	6,806,922.82	
758,066.71	20%	318,037.61	
11,857,017.10		7,304,521.78	
17,757,962.73		8,482,613.67	
37,600.00	20%	25,322.47	
66,000.00		42,159.30	
103,600.00		67,481.77	
	Q		
	\int		
/	/		

4,552,495.32

12,277.53

23,840.70 36,118.23 9,239,230.83

31-12-19

01-04-19

2 window AC of RICM writte off. TOTAL - (E)

TOTAL - (A + B+C+D -E)

01-04-19

Transfer to Printer & Scanne (Computer & Peripheral)

Deduction/ Adjustemnt

Less:

TOTAL - (A + B+C+D)











ASSET CAT		

	ASSET CA	TEOGORY - I	LIBRARY BOOKS							
	Name of	Date of	Reporting Date	Reporting Date		Gross Value	Deductions	Depreciation	Depreciation	Net Value
	item	Purchase	(Opening)	(Closing)	Difference	(as on 01.04.2019)/Addition during the year	during the Year	Rate	Amount	(as on 31.03.2020)
	Books	01-04-14	01-04-19	31-03-29	366	76,303.36		20%	15,262.72	61,040.64
	Books	10-03-15	01-04-19	31-03-20	366	21,660.63		20%	4,332.13	17,328.51
	Hooks Hooks	17-03-15 24-03-15	01-04-19	31-03-20 31-03-20	366 366	46,758.51 3,180.99	2,701.67	20%	9,351.70 479.33	37,406.80 (0.00)
	Books Books	31-03-15	01-04-19	31-03-20 31-03-20	366 366	5,565.24 10,639.36	1,848.98 6,399.94	20%	1,005.64	2,710.62
	Hooks	31-03-15	01-04-19	31-03-20	366	65,004.34	0,777,74	20%	13,000.87	52,003.47
	Books Books	31-03-15 24-04-15	01-04-19	31-03-20 31-03-20	366 366	185,109.30 21,906.42		20%	37,021.86 4,381.28	148,087.44
	Books	09-05-15	01-04-19	31-03-20	366	206,656.54	175,516.51	20%	31,140.03	(0.00)
	Books	09-05-15 30-05-15	01-04-19	31-03-20 31-03-20	366 366	35,322.50 4,662.53		20%	7,064.50 932.51	28,258.00 3,730.03
	Hooks	20-06-15	01-04-19	31-03-20	366	13,941.62		20%	2,788.32	11,153.30
	Blooks Blooks	20-06-15	01-04-19	31-03-20 31-03-20	366 366	5,331.42 6,275.36		20%	1,066.28	4,265.14 5,020.29
	Books	20-06-15	01-04-19	31-03-20	366 366	5,800.19 8,727.96	4,926.19 7,412.79	20%	874.00 1,315.17	(0.00)
	Books Books	10-08-15 10-08-15	01-04-19	31-03-20 31-03-20	366	2,092.50	1,777.19	20%	315.31	(0.00)
	Books Books	19-09-15 05-10-15	01-04-19	31-03-20 31-03-20	366 366	10,482.56 5,988.33	2555500	20%	2,096.51 1,197.67	8,386.04 4,790.66
	Books	05-10-15	01-04-19	31-03-20	366	20,845.49		20%	4,169.10	16,676.39
	Books Books	05-11-15 28-11-15	01-04-19	31-03-20 31-03-20	366	5,631.70 12,162.70		20%	1,126.34 2,432.54	4,505.36 9,730.16
	Books	22-12-15	01-04-19	31-03-20	366	41,431.52		20%	8,286.30	33,145.21
	Books Books	22-01-16 01-03-16	01-04-19	31-03-20 31-03-20	366 366	77,940.37 62,773.20		20%	15,408.07	61,632.30 50,218.56
	Books	31-03-16	01-04-19	31-03-20	366	23,409.15	1 100 00	20%	4,681.83	18,727.32
	Books Books	31-03-16 03-05-16	01-04-19	31-03-20 31-03-20	366 366	5,260.80 67,495.10	4,468.08	20%	792.72 13,499.02	(0:00)
	Hooks	21-06-16	01-04-19	31-03-20	366 366	48,826.72 7,744.86		20%	9,765.34 1,548.97	39,061.37
	Hooks Hooks	23-06-16 05-08-16	01-04-19	31-03-20 31-03-20	366	46,368.70		20%	9,273.74	6,195.89 37,094.96
	Books	27-09-16	01-04-19	31-03-20 31-03-20	366 366	38,759.22 313,914.35		20%	7,751.84 62,782.87	31,007.37 251,131.48
	Books Books	15-11-16 02-12-16	01-04-19	31-03-20	366	28,394.52		20%	5,678.90	22,715.62
	Books Books	02-12-16	01-04-19	31-03-20 31-03-20	366 366	6,193.23 440.07		20% 20%	1,238.65	4,954.59 352.05
	Books	26-12-16	01-04-19	31-03-20	366	30,667.78		20%	6,133.56	24,534.22
	Books Books	06-01-17 21-02-17	01-04-19	31-03-20 31-03-20	366 366	28,348.29 30,119.26		20%	5,669.66 6,023.85	22,678.63 24.095.41
			TOTAL - (A)		1,637,236.68	205,051.35		315,543.14	1,116,642.19
	Hooks Hooks	30-08-17 02-02-18	01-04-19	31-03-20 31-03-20	366 366	90,777.42 52,522.40	100000000000000000000000000000000000000	20%	18,155.48	72,621.94 42,017.92
	Books	15-03-18	01-04-19	31-03-20	366	2,735.88		20%	547.18	2,188.70
	Books	17-03-18	01-04-19 TOTAL - (B	31-03-20	366	72,382.54 218,418.25		20%	14,476.51	57,906.04 174,734.60
	Books	25-04-18 26-06-18	01-04-19	31-03-20 31-03-20	366 366	598.48 3,419.84		20%	119.70 683.97	478.78 2,735.87
	Books Books	13-07-18	01-04-19	31-03-20	366	570.39		20%	114.08	456.31
	Books Books	16-07-18 23-07-18	01-04-19	31-03-20	366 366	742.24 31.03		20%	148.45	593.79 24.82
	Hooks Hooks	27-07-18	01-04-19	31-03-20	366	1,904.50		20%	380.90	1,523.60
	Books Books	07-08-18 13-08-18	01-04-19	31-03-20	366 366	10,171.90		20%	2,034.38 332.25	8,137.52 1,329.00
	Books	14-08-18	01-04-19	31-03-20	366	9,243.13		2094	1,848.63	7,394.51
	Books Books	29-10-18 04-12-18	01-04-19	31-03-20	366	8,646.17 1,365.60		20%	1,729.23	6,916.93
	Books	10-12-18	01-04-19	31-03-20	366	375.45		20%	75.09	300.36
	Books	04-01-19	01-04-19	31-03-20	366	1,318.61 8.870.94		20%	263.72 1,774.19	7,096.75
	Books	11-01-19	01-04-19	31-03-20	366	8,236.40		20%	1,647.28	6,589.12
	Hooks Hooks	25-02-19	01-04-19	31-03-20	366	7,608.09 5,188.55		20%	1,521.62	6,086.47 4,150.84
	Books	08-03-19	01-04-19	31-03-20	366	2,927.98		20%	585.60	2,342.39
	Hooks Hooks	12-03-19 20-03-19	01-04-19	31-03-20 31-03-20	366	4,837.04 2,206.36		20%	967.41 441.27	3,869.64 1,765.09
	Books	28-03-19	01-04-19	31-03-20	366	8,229.92 7,487.67		20%	1,645.98	6,583.94
	Hooks Hooks	29-03-19 29-03-19	01-04-19	31-03-20	366	1,948.79		20%	1,497.53 389.76	5,990.14 1,559.03
	Books	12-04-19	TOTAL - (C 01-04-19	31-03-20	355	97,596.33 1,113.13		20%	19,518.07 215.94	78,872.27 897.19
	Hooks Hooks	01-05-19	01-04-19	31-03-20	336	785,00		20%	144,13	640.87
	Books Books	13-05-19	01-04-19	31-03-20 31-03-20	324 303	1,982.00 2,730.00		20%	350.91 452.02	1,631.09
	Hooks	07-06-19	01-04-19	31-03-20	299	3,667.00		20%	599,14	3,067.86
	Hooks	10-06-19	01-04-19	31-03-20 31-03-20	296 292	665.00 210.00		20%	107.56	557.44 176.49
	Books	14-06-19	01-04-19	31-03-20	292	700.00		20%	111.69	588.31
	Hooks Hooks	28-06-19 11-07-19	01-04-19	31-03-20 31-03-20	278 265	7,938.07 7,037.00		20%	1,019.02	6,732.18 6,017.98
	Books	05-08-19 13-08-19	01-04-19	31-03-20 31-03-20	240 232	598.00 2,599.00		20% 20%	78.43 329.49	519.57 2,269.51
	Books Books	19-08-19	01-04-19	31-03-20	226	184.00		2016	22.72	161.28
(())-	Books Books	26-08-19 30-08-19	01-04-19	31-03-20 31-03-20	219	1,742.00		2016	208.47 75.07	1,533.53
	Books	02-09-19	01-04-19	31-03-20	212	1,034.00		20%	119.79	914.21
00	Books Books Books	02-09-19	01-04-19	31-03-20 31-03-20	212	2,400.00 500.00		20%	278.03 57.38	2,121.97 442.62
Manager (F & A	rykoks .	05-09-19	01-04-19	31-03-20	209	565.00		20%	64.53 71.83	500.47
Manager (F & A Development Management Ins	titute	13-09-19	01-04-19	31-03-20 31-03-20	201	654.00 2,219.00		20%	242.51	1,976.49
Development Management	Books	27-09-19 19-10-19	01-04-19	31-03-20 31-03-20	187	2,434.00 3,036.00		20%	248.72 273.74	2,185.28 2,762.26
PATNA	Books	19-10-19	01-04-19	31-03-20	165	1,450.00		20%	130.74	1,319.26
111111111111111111111111111111111111111	Books Books	24-10-19 25-10-19	01-04-19	31-03-20 31-03-20	160	1,283.25		20%	112.20 21.29	1,171.05
	Books	11-11-19	01-04-19	31-03-20	142	2,345.00		20%	181.96	2,163.04
	Books	25-11-19	01-04-19	31-03-20 31-03-20	139	1,220.00 1,086.00		20%	92.67 75.96	1,127.33
3	Hooks	05-12-19	01-04-19	31-03-20	118	3,112.00		20%	200.66	2,911.34
	Books	16-12-19	01-04-19	31-03-20 31-03-20	113	1,986.00 510.00		20%	122.63 29.82	1,863.37
(M)	Hooks	23-12-19	01-04-19	31-03-20	100	200.00 564.00		20%	10.93	189.07 533.49
Morand	Hooks Hooks	24-12-19	01-04-19	31-03-20 31-03-20	99	3,200.81		20%	153.92	3,046.89
Constant	50	13-01-20	01-04-19	31-03-20 31-03-20	92 79	681.00 5,063.00		20%	30.51 218.57	650.49 4,844.43
		20-01-20	01-04-19	31-03-20	72	701,00		20%	27.58	673.42
D.M.I. Society	Books	19-02-20 28-02-20	01-04-19	31-03-20 31-03-20	42 33	1,006-85	ATG	20%	23.09 18.03	982.91 981.97
D. W. 1. 000 000	Books	19-03-20	01-04-19	31-03-20	13	(1.201.31)	- 4	20%	15.66	2,189.13
PATNA			TOTAL - (E	9)	_	73,399.05	1	9//	7,807.26	65,481.79
	L - (A + B	+C+D)			_	(26) 2,036,534.31	ATNA	4	386,552.11	1,434,930.85



1,860,935.89

465,233.97

1,860,935.89

465,233.97

Net Value (as on 31.03.2020)

Depreciation Amount

Date of Purchase

Name of item

29-03-19

Design of DMI Certificate Folder, Momento, Attire etc

		 - 1	- 1	
Depreciation Rate	20%			E A) Institute
Deductions during the Year				Manager (F & A) Development Management Institute PATNA
Gross Value (as on 01.04.2019)/Addition during the year	2,326,169.86	2,326,169.86		Mana
Difference	366		(22)	PATTAN ANTINA
Reporting Date (Closing)	31-03-20			a y owner
Reporting Date (Opening)	01-04-19			Secretary Secretary Society 8
of Purchase	29-03-19	TOTAL - (A)		Second Se





4
- 11
2
-
-
CJ.
Ξ
~
-
> 4
2.4
9
M
3
ᆿ
3
3
EL
E
-EL
Ξ
-EL
E
E
E
E
SY-EI
OGORY -EI
OGORY -EI
OGORY -EI
SY-EI
OGORY -EI
TEOGORY -EI
TEOGORY -EI
TEOGORY -EI
OGORY -EI
TEOGORY -EI
TEOGORY -EI
TEOGORY -EI
TEOGORY -EI
TEOGORY -EI
TEOGORY -EI
CATEOGORY -EI
TEOGORY -EI
T CATEOGORY -EI
T CATEOGORY -EI
T CATEOGORY -EI
ET CATEOGORY -EI
ET CATEOGORY -EI
T CATEOGORY -EI
ET CATEOGORY -EI
ET CATEOGORY -EI
ET CATEOGORY -EI

Name of item	Date of Purchase	Reporting Date (Opening)	Reporting Date (Closing)	Difference	Gross Value Gas on 01.04.2019/Addition during the year	eductions uring the Year	Depreciation Rate	Depreciation Amount	Net Value (as on 31.03.2020)
Use Fabricator (Electricity Works)	31-12-19	01-04-19	31-03-20		519,155.57		20%	392,881.18	126,274.39
Use Fabricator (Electricity Works)	31-12-19	01-04-19	31-03-20	92	1,615,827.00		20%	1,190,777.15	425,049.85
Use Fabricator (Electricity Works)	31-12-19	01-04-19	31-03-20	92	1,318,318.82		20%	77.996,77	362,352.05
Use Fabricator (Electrical Item)	31-12-19	01-04-19	31-03-20	92	288,200.00		20%	195,248.23	92,951.77
Use Fabricator Power Plug	31-12-19	01-04-19	31-03-20	92	499.00		20%	321.61	177.39
Use Fabricator Electrical Works	31-12-19	01-04-19	31-03-20	92	1,389,837.94		20%	878,840.58	510,997.36
Use Fabricator Electrical Works	31-12-19	01-04-19	31-03-20	92	97,721.90		20%	55,378.96	42,342.94
400 A ATS	31-12-19	01-04-19	31-03-20	92	68,028.00		20%	3,455.39	64,572.61
TOTAL - (A)					5,297,588.23			3,672,869.87	1,624,718.36





SCHEDULE 22: SIGNIFICANT ACCOUNTING POLICIES

1.Accounting Convention

- 1.1 The Financial Statements are preapred on the basis of Histrocial cost covention. The Institution follows Accrual System as a basis of Recognition of Major types of Expenses and Revenue.
- 1.2 The Financial statements are broadily prepared on the basis format prescribed by Ministry of HRD for Central Autonomous Bodies.
- 1.3 Accounting for Income from and Expenditure on specilised Activities such as research are made on Cash
 Basis.

2. Inventory Valuation

There is no Inventories with the Institutions.

3. Fixed Assets

Fixed Aseets are started at cost of acquisition inclusive of freight, duties and taxes and incidental and direct expenses related to acquisition. In respect of projects under consturction, related pre-opeartional expenses form part of the value of the assets capitalized.

4.Depreciation

The institute is charging depreciation on day basis at the following rates:

- (i) Furniture & Fixtures 25 %
- (ii) Computer Peripherals 40%
- (iii) Electric Installations 20%
- (iv) Library Books 20%

5. Revenue Recognition

Fees from participants are recognized on accural basis.

6. Government Grnats

- 6.1 Government grants are accounted on reailisation basis. However, where a sanction of grants pertaining to the financial year is received before the enf of financial year and the grant is actually received in the next financial year and revenue Expenditure incurred on Salaries, Pension and Scholarships within the guidelines set by Government, the grant is accounted on accural basis and an equal amount is shown as recoverable from the Government.
- 6.2 Grants in respect of fixed assets are treated as Capital Grant and shown under the head Earnmarked Fund.
- 6.3 Government Grnats to the extent utilized for meeting Revenue Expenditure (on accural basis) are treated as income of the year in which they are utilized.
- 6.4 Unutilized grants(after excluding advances paid out of such grants) are carried forward and exhibited as a liability in the Balance Sheet.

7. Investments

Investments classified as Long term or Short term investments are carried at cost.

8. Interest on investments

Interest on Investments out of Earmarked Funds are alloacted to respective Fund Accounts and other interest is recoganized in Income and Expenditure Account.

9. Foreign Cuurency transactions

Transaction denomainated in foreign currency are accounted at the exchange rate prevalling at the date of the transactions.

10.Employee Benefits

Treatment of Employee Benefit: The employees are given various welfare benefits in the form of Employee Provident Fund @ 12%, Super Annuation Scheme @ 8.33% & Accidental Mediclaim.

11. Contingent Liabilites

Provision is made for all known liablities. Contingent Liablities, If any, are disclosed in the accounts by way of a note.

(29)

Secretary 25 0 D.M.I. Society PATNA *

Manager (F & A)
Development Management Institute
PATNA



12.Corpus Fund

Corpus/Capital fund is created to the extent of Fixed Assets capitalized during the year out of Plan/Earnamrked Grants.

13.Earmarked/Designated Funds

With the approval of Board of Governors, the Institute has created the following long-term funds as earmarked:

(30)

a.DMI Corpus Investment Fund

b.DMI Scholar Support Fund

These funds are utilized as per the recommendations of Management Committee of Endownment fund from time to time duly approved by BoG. The balance is invested separtely in fixed deposits with banks and other financial institutions. Income from interest on such investment is recognized on accural basis and is ploughed back and credited to Earmarked Funds.

For Development Management Institute Society

Secretaryx D.M. secretaryciety PATNA

Patna Date:- 25/08/2020

For V Rohatgi & Co.

(Chartered Accountants)

FRN No-000980C

CA. Ashish Rohatgi

Partner

M No.401574

UDIN:- 20401574AAAABN6963



SCHEDULE 23: NOTES FORMING PART OF ACCOUNTS

1 Preparation of Financial Statements

Financial Statements of the Society are represented in shape of Balance Sheet, Income & Expenditure Account and Cash Flow Statement. These have been drawn from Trial Balance prepared on accural system of accounting incorporating all known Assets and Liabilities as on the date of the close of the Financial Year. The Cash Flow Statements have been prepared from trial balance.. incoporating gross receipts and gross payments during the year.

2.Grant

- a The institute has received a grant of Rs Nil from Rural Development Dept. Govt. of Bihar for the Financial Year 2019-20.
- b During the year the Institute has incurred Rs. 5,07,35,665.61 under the head Salary, Honorarium etc. This expenditure has been met out of balance Grant under the Head Salary of Rs. 2,08,68,943.22 (Principal Amount) and Rs. 42,62,015.03 (Cumulative interest earned on Salary Investment Fund). Deficit of Rs. 2,56,04,707.36 has been charged to cumulative DMI Generated Fund.
- c During the year the institute has awarded the Scholar support of Rs 98,95,0000/- to the PDM Participants based on their grade.
- d The institute has claimed Rs 1,39,03,000/- from Bihar State Milk Cooperative Federation Ltd(COMFED) towards reimbursement of Scholar Support awarded and amount is expected to receive very soon. The Institute has received Rs 1,11,06,000/- from COMFED as reimbursement of earlier years' claim during the F.Y. 2019-20.
- e During the F.Y. 2019-20, DMI has arranged the training programme for Block Development Officers(BDOs) and as per Letter No. Patrank 446215 dated 07.11.2019 of RDD, GoB, a sum of Rs. 5,00,000/- has been charged to Grant received from Rural Development Department under the head General Fund as Training Fee of the Institute.

3.Additions to CORPUS Fund:

- a The balance brought forward from previous year 2018-19 is Rs. 40,65,03,301.60/-
- b Contribution during the F.Y. 2019-20 towards corpus for purchase of fixed assets is Rs. 48,57,532.55/-
- c The closing balance of corpus for the Financial Year 2019-20 is Rs. 41,13,60,834.15/-.

4. Taxation

The Institute is registered U/S 12AA of the Income tax act,1961 vide Registration No:-AACTD0120E/13/15-16/T-128 and also registered U/s 80G of the Income tax act,1961 vide Registration No:-AACTD0120E/13/16-17/T-0122/80G and Institute also registered Under Foreign Contribution (Regulation) Act,2010 vide Registration No:-0100031522018 ,Government of India, Ministry of Home Affairs and will be in force till it is withdrawn by the competent authority. In view of this, no provision for Income tax has been considered necessary.

5. Tax Deducted at Source From:-

Particulars	2019-20	2018-19
a) Interest Income	2,196,138.00	7,099,337.00
b) Consultancy	79,773.00	88,000.00
c) Others	2,765.00	3,265.00

7.Earning in Foreign Currency

Particulars

Particulars

a) During the year DMI has received USD 6000\$ as fee towards Study of Policy Advocacy Landscape - Bihar & Odisha Project from IFPRI.

(31)







2019-20

2018-19



8.Capacity & Capability

S.N.	Parameters	Total	Per / Student
a	No of Students	98	0.112244898
b	No of Teachers	- 11	
c	Collection on Account of Building Fund and Expenditure there of	NIL	NIL
d	Collection for Sports activities and expenditure thereof	NIL	NIL
c	Collection for Co-curricular activities and expenditure thereof	NIL	NIL
f	Collection on account of Development Charges and expenditure thereof	NIL	NIL
g	Collection for Medical Expenses and Expenditure thereof	NIL	NIL
h	Compliance with statutory dues like EPF and ESI	Yes	
i	Salary Structure of Teachers	as per below table	

Salary Structure of Teachers:

S.N.	Name	Designation	Consolidated Pay	Basic Pay (p.m.)	Grade Pay	DA	Perquisite/Allowance
a	Prof. Hemnath Rao H.	Director		225,000.00	-	17%	Rent Free Furnished Accomodation
b	Prof. Niraj Kumar	Dean		193,300.00	-	17%	Rent Free Furnished Accomodation
c	Prof. Surya Bhushan	Assosciate Professor		157,100.00		17%	Rent Free Furnished Accomodation
d	Prof. S Rajeshwaran	Professor	-	163,900.00		17%	Rent Free Furnished Accomodation
e	Prof. Gaurav Mishra	Assistant Professor		135,300.00		17%	Rent Free Furnished Accomodation
ſ	Prof. Sridhar Telidevara	Associate Professor		176,900.00	_ GeV	17%	HRA @ 16%
g	Prof. Shankar Purbey	Associate Professor		152,500.00		17%	Rent Free Furnished Accomodation
h	Prof. Aditi Thakur	Assistant Professor		95,400.00		17%	HRA @ 16%
i	Prof. Amrita Dhiman	Assistant Professor		92,600.00		17%	Rent Free Furnished Accomodation
j	Prof. Geetika Varshneya	Assistant Professor		87,300.00		17%	HRA @ 16%

9.Related Party Disclosure:

S.N.	Particulars	Remarks
a	Transactions between the educational Institution and the trust and society managing the Educational Institution.	Nil
ь	Transactions between the educational Institution and the trustees or the members of the Governing Body of the Educational Institution.	Nil
c	Transactions between the educational institution & the author of the trust or the founder of the institution.	Nil
d	Transactions between the educational institution & the author of the trust or the founder of the institution.	Nil
c	Transactions between the educational institution and the relatives of the relatives of the trustees, or members of the governing body managing the educational institution or the author of trust or the founder of the Institution.	Nil
f	Transaction between the educational Institution and its key management personnel or the relatives of Key Management Personnel.	Nil

 $Relatives \ means \ "the \ spouse, son, \ daughter, \ brother, \ sister, father \ and \ mother \ and \ related \ spouse \ who \ may \ expected \ to \ influence \ , or \ influenced \ by \ , that \ individual \ in \ his \ / \ her \ dealing \ with \ the \ educational \ Institution.$

Key Management Personnel means " the principal and the person associeted with procurement & Finalisation of Goods and Services.









Additional Disclosure of Related Party transaction-If Transaction exist.

S.N.	Particulars	Remarks
(i)	Name of Transacting related party.	Not Applicable
(ii)	A description of relationship between the parties	Not Applicable
(iii)	A description of the nature of transaction.	Not Applicable
(iv)	Volume of the trasactions, either as an amount or as an appropriate proportion.	Not Applicable
	The amounts or appropriate proportions or outstanding items pertaining to related parties at the balance sheet date and provisions of doubtful debts due from such parties at that date; and	Not Applicable
(iv)	Amounts written off or written back in the period in respect of debts due from or to related parties.	Not Applicable

10. SCHOLARSHIP SUPPORT FROM COMFED

DMI has received Letter No. 1775 dated 19.06.2020 from COMFED in which this has been suggested to consider alternate options of continued stipend to PDM participants on self-sustainable module and use the reduced corpus amount given by COMFED for close and better association of DMI with dairy sector in Bihar. DMI has further requested to COMFED to consider and continuing the support in future, response from COMFED is awaited.

11. Review of Fixed Assets

- a) "Books/magazines/periodicals" purchased for library of costing Rs.79450.00 was earlier accounted under the FIXED ASSETS head "Library Books" has been transferred to expenditure A/C, during the year.
- b) "LIBSYS SOFTWARE" purchased for library of costing Rs.491734.00 was earlier accounted under the FIXED ASSETS head "Library Books" has been reclassified under "Software", during the year.
- c) 35 number of Antivirus Software having validity period of one year purchased of Rs. 87937.50 was accounted under the FIXED ASSETS head "Software" has been transferred to "IT maintenance expenditure A/C", during the year.
- d) One out dated software which was purchased during the financial year 2014-15 costing Rs. 14805.00 has been transferred to Repairs and maintenance, during the year.
- e) Furniture and Fixture Costing Rs.1,61,65,496.33 has been reclassified under three different heads, during the year namely:
- (i) Computer/Printers/Scanner- Rs 5,64,480/-
- (ii) Office Equipment- Rs 1,03,71,456.10
- (iii) Electrical Installations- Rs 52,29,560.23
- f) Office Equipment costing Rs 37,600/- has been re-classified as "Printer & Scanners" and 2 Air conditioners costing Rs 66,000/- which were left at DNS RICM (Previous DMI Transit Office) has been written off, during the year.
- g) Depreciation of Rs. 24934.46 on Computer & Peripherals was erroneously not booked in fy 2018-19 same has been identified and booked in current year.

12.AUDIT PARA(S) ON PREVIOUS YEAR FINANCIAL ACCOUNTS:

These have been taken care of while preparing current year financial statements, where required.

- a) In the opinion of the management, the current assets, loan, advances and deposits have a value on realization in the ordinary course, equal at least to the aggregate amount shown in the Balance Sheet.
- b) Previous year's figures have been regrouped/rearranged wherever necessar to make them comparable with current year figures.
- c) Schedule 1 to 23 are annexed to and form integral part of Balance Sheet at 31st March 2020 and the Income & Expenditure account for the year ended on that date.

(33)

For Development Management Institute Society

Secretary 75/08

PATNA Date: - 25/08/2020 MAGNAGERY (F & A)

Development Management Institute

PATNA

For V Rohatgi & Co. (Chartered Accountants) FRN No-000980C

and a

CA. Ashish Rohatgi Partner

M No.401574

UDIN:- 20401574AAAABN6963

PATNA



Development Management Institute Society Second Floor, Udyog Bhawan Campus, East Gandhi Maidan, Patna-800004

Cash Flow Statement for the half year ended on 31.03.2020

	Particulars	Amount(Rs.)	Amount(Rs.)
Cash Flow	from Operating Activities		
Surplus/(de	eficit) for the year		
Adjustmen	ts for the non-operating expenses		
	Depreciation	9,711,314.80	
	Write Offs		
	Interest Expense on Loans		
	(Interest Income)		
	(Dividend Income)	-	
	(Grants relating to assets recognised as		
	income in the Income & Expenditure Account)		9,711,314.80
Surplus/(de	eficit) before changes in the Current		9,711,314.80
Assets/Cur	rent Liabilities		
(Increase)/I	Decrease in Current Assets		
Less:	Increase in Current Assets/ Loan & Advances	-6,775,111.61	-6,775,111.61
Increase/(D	Decrease) in Current liabilities		
Add:	Increase in Current Liabilities	651,635.00	651,635.00
A. Net Cas	h from Operating Activities		3,587,838.19
Cash Flow	from Investing Activities		
	(Purchase)/Sale of fixed assets	(4,857,532.55)	
	(Purchase)of investments	(42,527,583.00)	
	Interest received	500 St. 100 St	
	Dividend received		
B. Net Cas	h from Investing Activities		-47,385,115.55

(34)

Secretary 25 08 D.M.I. Society PATNA



Manager (F & A) **Development Management Institute** PATNA



Cash Flow from Financing Activities		
Increase in General Fund	-22,475,412.24	
Increase in Corpus	4,857,532.55	
Increase Designated fund	81,279,094.59	
Inecrease in Restricted fund	-15,098,038.34	
Proceeds from long term borrowings		
(Repayment of long - term borrowings)	-	
Interest paid on loans	-	
Accrued Int on Investment		
C. Net Cash Flow from Financing Activities		48,563,176.57
Net Increase in Cash & Cash equivalents during the period (A+B+C)		4,765,899.21
Net Increase/Decrease in Cash Equivalents		
Cash and Cash Equivalents at the beginning of the period		
Cash Balance Bank Balance	2,146,602.12	2,146,602.12
Dun Dunie	2,110,002.12	2,170,002.12
Cash and Cash Equivalents at the end of the period		6,912,501.33

For Development Management Institute Society

D. Sterleta Bociety

Date:- 25/08/2020

Development Management Institute

PATNA

(35)

For V Rohatgi & Co. (Chartered Accountants) FRN No-000980C

CA. Ashish Rohatgi

UDIN:- 20401574AAAABN6963

Partner

M No.401574

PATNA



Development Management Institute Society Second Floor, Udyog Bhawan Campus, East Gandhi Maidan, Patna-800004

Trial Balance as on 31.03.2020

Particulars	Debit (Rs.)	Credit (Rs.)	
Unrestricted Fund		ereure (rest)	
Corpus	-	41,13,60,834.15	
General Fund		20,58,28,885.51	
Designated/Earmarked Fund		1,30,31,38,612.54	
Restricted Fund	-	21,80,40,207.60	
Accumulated Depreciation Fund		5,95,75,232.71	
Current Liabilities & Provisions	-	91,29,549.00	
Fixed Assets	41,13,60,834.15	-	
Investments	100000000000000000000000000000000000000		
Long - Term	1,68,30,05,281.00		
Short - Term	91,66,986.00		
Current Assets	69,12,501.33		
Loans, Advances & Deposits	9,66,27,719.03		
TOTAL	2,20,70,73,321.51	2,20,70,73,321.51	

For Development Management Institute Society

In terms of our attached report of even date

HATG

PATNA

For V Rohatgi & Co. (Chartered Accountants) FRN No-000980C

CA. Ashish Rohatgi Partner

M No.401574

UDIN:- 20401574AAAABN6963

D. Msdrets ociety

PATNA

Manager (FA& A) **Development Management Institute** PATNA

Date:- 25/08/2020

(36)





Important Notes





पानी से भरपूर राज्य है। पानी अनंत नहीं है

तर चुने गये। शुरुआत में डीएमआई के चेयरमैन अनूय मुखर्जी ने ह शुरू करने की घोषणा की। उन्होंने कहा कि आज के ही दिन ने ब्रिटिश रूल को मानने से इनकार कर दिया था।





पाना स भरपूर राज्य है। पाना अनत नहीं हैं। यूनिसेफ इंडिया के जोश प्रमुख निकोलस ने यूनिसेफ इंडिया के जोश प्रमुख निकोलस ने योजिया इंकिंग वाटर गवर्नेस विषय की

लाइफ रिपोर्टर @ घटना

हहार म्यूजियम में आयोजित कार्यक्रम में पार्टिसिपेंट।

वर्नस

डेवलपमेंट मैनेजमेंट इंस्टीट्यट डीएमआइ) में इस वर्ष फिर से पोस्ट ्रीहमआह में दीक्षांत समार्राष्ट्र का हुआ आयोजन, पीजीडीब्स के 22 छात्रों को दी गयी (ग्रेजुएट स्टूडेंट्स का 100 प्रतिशत

नौकरी पाने में सफल रहे हैं. इस वर्ष छात्रों की औसत सैलरी पैकेज 5.5 लाख प्रति वर्ष रही, जो की पिछले वर्ष की तुलना में पांच प्रतिशत

चैलेंज को स्वीकार कीजिए और आगे बढ़िए

ठाकुर ने कहा कि पिछले वर्ष के में इस वर्ष काफी बेहतर प्र रहा. कई एनजीओ, सरकारी एव सरकारी संगठन ने प्लेसमेंट वे कैंपस आयी थी. इस वर्ष, बिहार की जीविका एवं जल जीवन ह अभियान ने सबसे अधिक ह

डीएमआई में आए थे नोबल विजेता बनर्जी



जीवन के लिए संजीवनी हैं पेड-पौधे : अनुप

राजेंद्र ने कहा, जल साक्षरता मुहिम चलाने की जरूरत

 डीएमआइ में 'जल शासन: मुद्दे और चुनौतियां ' विषय पर दो दिवसीय संगोध्टी की हुई शुरुआत

 कार्यक्रम के दौरान पुस्तक 'मैं हीं जल हूं का भी किया गया विमोचन

लाइफ रिपोर्टर @ पटना

बिहार भगवान का लाडला बेटा है, पानी की प्रचुरता, सबसे अच्छी मिट्टी, उपयुक्त मौसम इस राज्य को भगवान का उपहार है. यहां सरज की नजर भी अच्छी है. लेकिन कभी-कभी लाडला बेटा भी बिगड़ जाता है. वहीं, हाल बिहार का हुआ है. पहले बिहार में पानी की कमी नहीं थी, लेकिन अब यहां भी सुखाड़ होने लगा है, बिहार के कुछ हिस्सी में बाद, तो कुछ हिस्से सुखाड़ की चपेट में है. अभी सरकार को सचेत होना होगा. सुखाड़ की त्रासदी होने लगी है. पानी सुखने से बिहार बेपानी हो रहा है. गांव के आहर-तालाब सख रहे हैं. आहर-तालाब को अतिक्रमण मुक्त करना

पैसों से पानी व पानी का प्रबंधन नहीं हो सकता



कार्यक्रम के दौरान डॉ राजेंद्र सिंह ने कहा कि पानी बचाने व उनका अनुशासित उपयोग के लिए जागरूकता जरूरी है , जल संरचनाओं का अतिक्रमण, प्रदूषण और शोषण रोकने की जरूरत है . पैसों से पानी और पानी का प्रबंधन नहीं हो सकता है . समाज को जागरूक होना होगा . नीति बनानी

होगी . नेचर को हेल्थ से जोड़ना होगा . जल ही जलवायु है और जलवायु ही जल है . पानी मां के सामान है, दोनों ही पोषण करते हैं, उभरते जल संकट का समाधान खोजने के लिए पर्यावरणविदों और सरकार के बीच बातचीत की आवश्यकता है

होगा. बिहार को जल साक्षरता मृहिम शुरू करने की जरूरत है, यहां की सरकार समय रहते जाग गयी है, 'जल-जीवन-हरियाली' मुहिम से इसकी शुरुआत हो गयी है, लेकिन जन चेतना, जन जागृति जरूरी है. यह बातें गुरुवार को बिहार संग्रहालय में जलपुरुष डॉ राजेंद्र सिंह

कहीं. मौका था विकास प्रबंधन संस्थान (डीएमआइ) के छठे संस्थापना दिवस पर आयोजित 'जल शासनः मुद्दे और चनौतियां' विषय पर दो दिवसीय संगोष्ठी के उद्घाटन समारोह का. मुख्य अतिथि के तौर पर डॉ राजेंद्र सिंह ने कहा कि जल और जलवायु को जानना जरूरी है

ाख के लिए नोबल पुरस्कार से नवाजे गए बनर्जी का पटना से गहरा नाता रहा है। वे ही विकास प्रबंधन संस्थान (डीएमआई) लड़ने का विज्ञान' विषय पर व्याख्यान देने मआई के डीन नीरज कुमार ने अभिजीत धाई दी है। नीरज कुमार ने बताया कि गरीब

मुलन क लिए उनके द्वारा किए गए कार्य और अपनायी गई शोध प्रणाली डीएमआई की फैकल्टी तथा पीजीडीएम कोर्स के छात्रों के लिए काफी प्रेरणादायी थी। नीरज कुमार ने बताया कि प्रो. बनर्जी और उनका संस्थान बिहार सरकार से भी जुड़ा हुआ है, जो गरीबी उन्मूलन पर काम कर रहा है। प्रो. बनर्जी के संस्थान से डीएमआई के विद्यार्थी भी जुड़े हुए हैं।

